Safety Data Sheet FINITURA 756

Safety Data Sheet dated 19/12/2022 version 1

Attention: the numbering restarts from 1.



SECTION 1: Identification of the substance/mixture and of the company/undertaking

1.1. Product identifier

Mixture identification:

Trade name: FINITURA 756

Trade code: 756

UFI: KW22-K0CF-S00C-RNP6

1.2. Relevant identified uses of the substance or mixture and uses advised against

Recommended use: Water repellent bio coating for walls made from NHL 3.5 natural hydraulic lime

1.3. Details of the supplier of the safety data sheet

Company: FASSA Srl

Via Lazzaris, 3 - 31027 Spresiano (TV) - ITALY

Tel. +39 0422 7222 Fax +39 0422 887509

Responsable: laboratorio.spresiano@fassabortolo.it

1.4. Emergency telephone number

NHS 111

SECTION 2: Hazards identification





2.1. Classification of the substance or mixture

Regulation (EC) n. 1272/2008 (CLP)

Skin Irrit. 2 Causes skin irritation.

Eye Dam. 1 Causes serious eye damage.

Skin Sens. 1 May cause an allergic skin reaction.

Adverse physicochemical, human health and environmental effects:

No other hazards

2.2. Label elements

Regulation (EC) No 1272/2008 (CLP):

Pictograms and Signal Words



Danger

Hazard statements

H315 Causes skin irritation.

H317 May cause an allergic skin reaction.

H318 Causes serious eye damage.

Precautionary statements

P261 Avoid breathing dust.

P280 Wear protective gloves and eye/face protection.

P302+P352 IF ON SKIN: Wash with plenty of water.

P305+P351+P33 IF IN EYES: Rinse cautiously with water for several minutes. Remove contact lenses, if present and easy

8 to do. Continue rinsing.

P310 Immediately call a POISON CENTER/doctor.

P501 Dispose of contents/container in accordance with national regulation.

Contains:

Portland cement clinker (white)

Natural hydraulic lime

 Date
 21/06/2023
 Production Name
 FINITURA 756
 Page n. 1 of 10

Special provisions according to Annex XVII of REACH and subsequent amendments:

None

2.3. Other hazards

No PBT, vPvB or endocrine disruptor substances present in concentration >= 0.1%

The mixture has a low chromium content. In the ready-to-use formulation, after adding water, the maximum soluble hexavalent chromium content is 2 mg/kg dry weight. To ensure a low chromium content, it is nevertheless essential to store the product correctly, in a dry place and for no longer than the maximum specified shelf life. The percentage of respirable crystalline silica is less than 1%. Identification of the product is not therefore mandatory. Respiratory protective equipment is however recommended.

No other hazards

SECTION 3: Composition/information on ingredients

3.1. Substances

ΝΛ

3.2. Mixtures

Mixture identification: FINITURA 756

Hazardous components within the meaning of the CLP regulation and related classification:

Qty	Name	Ident. Numb.	Classification	Registration Number
≥5 - <10 %	Portland cement clinker (white)		Skin Irrit. 2, H315; Skin Sens. 1B, H317; Eye Dam. 1, H318; STOT SE 3, H335	Exempted
≥5 - <10 %	Natural hydraulic lime		Skin Irrit. 2, H315; Eye Dam. 1, H318; STOT SE 3, H335	01-2119475523-36-xxxx
≥3 - <5 %	Calcium hydrate		Skin Irrit. 2, H315; Eye Dam. 1, H318; STOT SE 3, H335	01-2119475151-45-xxxx

SECTION 4: First aid measures

4.1. Description of first aid measures

In case of skin contact:

Remove contaminated clothing immediatley and dispose off safely.

Areas of the body that have - or are only even suspected of having - come into contact with the product must be rinsed immediately with plenty of running water and possibly with soap.

OBTAIN IMMEDIATE MEDICAL ATTENTION.

In case of eyes contact:

After contact with the eyes, rinse with water with the eyelids open for a sufficient length of time, then consult an opthalmologist immediately.

Protect uninjured eye.

In case of Ingestion:

Do not induce vomiting, get medical attention showing the SDS and label hazardous.

In case of Inhalation

Remove casualty to fresh air and keep warm and at rest.

4.2. Most important symptoms and effects, both acute and delayed

The symptoms and effects are as expected from the hazards as shown in section 2.

4.3. Indication of any immediate medical attention and special treatment needed

In case of accident or unwellness, seek medical advice immediately (show directions for use or safety data sheet if possible).

SECTION 5: Firefighting measures

5.1. Extinguishing media

Suitable extinguishing media:

CO2, powder extinguisher, foam, water spray.

Product is not flammable.

Extinguishing media which must not be used for safety reasons:

Water jet.

5.2. Special hazards arising from the substance or mixture

Burning produces heavy smoke.

In the event of fire and/or explosion do not breathe fumes.

5.3. Advice for firefighters

Use suitable breathing apparatus .

Date 21/06/2023 Production Name FINITURA 756 Page n. 2 of 10

Collect contaminated fire extinguishing water separately. This must not be discharged into drains.

Move undamaged containers from immediate hazard area if it can be done safely.

SECTION 6: Accidental release measures

6.1. Personal precautions, protective equipment and emergency procedures

Wear personal protection equipment.

Remove persons to safety.

See protective measures under point 7 and 8.

Dry vacuuming using suitable equipment.

6.2. Environmental precautions

Do not allow to enter into soil/subsoil. Do not allow to enter into surface water or drains.

In case of gas escape or of entry into waterways, soil or drains, inform the responsible authorities.

6.3. Methods and material for containment and cleaning up

After the product has been recovered, rinse the area and materials involved with water.

Retain contaminated washing water and dispose it.

In the event of accidental spillage, remove the product by dry vacuuming.

6.4. Reference to other sections

See also section 8 and 13

SECTION 7: Handling and storage

7.1. Precautions for safe handling

Avoid contact with the skin and eyes and inhalation of dust.

Avoid operations that cause the spread of dust.

Don't use empty container before they have been cleaned.

Before making transfer operations, assure that there aren't any incompatible material residuals in the containers.

Advice on general occupational hygiene:

Contamined clothing should be changed before entering eating areas.

Do not eat or drink while working.

See also section 8 for recommended protective equipment.

7.2. Conditions for safe storage, including any incompatibilities

Keep away from food, drink and feed.

Control of soluble hexavalent chromium:

For cements treated with a hexavalent chromium reducing agent, in accordance with the regulations given in section 15, the effectiveness of the reducing agent diminishes with time. The packaging of the material therefore includes information on the production date and the appropriate storage conditions and period to maintain the activity of the reducing agent and keep the content of soluble hexavalent chromium below 2 ppm of the total dry weight of the cement, in accordance with EN 196-10.

Incompatible materials:

See chapter 10.5

Instructions as regards storage premises:

Adequately ventilated premises.

7.3. Specific end use(s)

Recommendation(s)

See chapter 1.2

Industrial sector specific solutions:

None in particular

SECTION 8: Exposure controls/personal protection

8.1. Control parameters

Community Occupational Exposure Limits (OEL)

Component	OEL Type	Country	Ceiling	Long Term mg/m3	Long Term ppm	Short Term mg/m3	Short Term ppm	Behaviour	Notes
Portland cement clinker (white)	ACGIH	NNN		1.000					(E,R), A4 - symptoms,
	MAK	AUSTRIA		5.000		10.000			Inhalable a
	VLEP	BELGIUM		1.000					Respirable
	ÁK	HUNGARY		10.000					Inhalable f
	NDS	POLAND		6.000					Inhalable f
	NDS	POLAND		2.000					Respirable
	VLA	SPAIN		4.000					Respirable
	SUVA	SWAZILAND		5.000					Inhalable a

Date 21/06/2023 Production Name FINITURA 756 Page n. 3 of 10

WEL	U.K.	10.000			Inhalable a
WEL	U.K.	4.000			Respirable
GVI	CROATIA	10.000			Inhalable a
GVI	CROATIA	4.000			Respirable
EU		1.000	4.000		Calcium Hy
ACGIH	NNN	5.000			Eye, URT a
EU	NNN	1	4		Respirable
MAK	AUSTRIA	1.000	4.000		Inhalable f
VLEP	BELGIUM	1.000	4.000		Respirable
VLEP	FRANCE	1.000	4.000	Indicative	Respirable
AGW	GERMANY	1.000	2.000		Inhalable f
MAK	GERMANY	1.000	2.000		Inhalable f
ÁK	HUNGARY	5.000			
VLEP	ITALY	1.000	2.000		Respirable
NDS	POLAND	1.000	4.000		Respirable
VLEP	ROMANIA	1.000	4.000		Respirable
VLA	SPAIN	1.000	4.000		
SUVA	SWITZERLAN D	1.000	4.000		Inhalable f
WEL	U.K.	1.000			Inhalable f
VLE	PORTUGAL	1.000	4.000		Respirable
GVI	CROATIA	1.000	4.000		Respirable
MV	SLOVENIA	1.000	4.000		
TLV	CZECHIA	1.000	4.000		Respirable
TLV	BULGARIA	1.000	4.000		Respirable
	WEL GVI GVI EU ACGIH EU MAK VLEP AGW MAK ÁK VLEP NDS VLEP VLA SUVA WEL VLE GVI MV TLV	WEL U.K. GVI CROATIA GVI CROATIA EU ACGIH NNN EU NNN MAK AUSTRIA VLEP BELGIUM VLEP FRANCE AGW GERMANY MAK GERMANY VLEP ITALY NDS POLAND VLEP ROMANIA VLA SPAIN SUVA SWITZERLAN D WEL U.K. VLE PORTUGAL GVI CROATIA MV SLOVENIA TLV CZECHIA	WEL U.K. 4.000 GVI CROATIA 10.000 GVI CROATIA 4.000 EU 1.000 ACGIH NNN 5.000 EU NNN 1 MAK AUSTRIA 1.000 VLEP BELGIUM 1.000 VLEP FRANCE 1.000 AGW GERMANY 1.000 MAK GERMANY 1.000 VLEP ITALY 1.000 NDS POLAND 1.000 VLEP ROMANIA 1.000 VLA SPAIN 1.000 SUVA SWITZERLAN 1.000 WEL U.K. 1.000 WEL U.K. 1.000 MV SLOVENIA 1.000 TLV CZECHIA 1.000	WEL U.K. 4.000 GVI CROATIA 10.000 GVI CROATIA 4.000 EU 1.000 4.000 ACGIH NNN 5.000 EU NNN 1 4 MAK AUSTRIA 1.000 4.000 VLEP BELGIUM 1.000 4.000 VLEP FRANCE 1.000 4.000 AGW GERMANY 1.000 2.000 MAK GERMANY 1.000 2.000 ÁK HUNGARY 5.000	WEL U.K. 4.000 GVI CROATIA 10.000 GVI CROATIA 4.000 EU 1.000 4.000 ACGIH NNN 5.000 EU NNN 1 4 MAK AUSTRIA 1.000 4.000 VLEP BELGIUM 1.000 4.000 VLEP FRANCE 1.000 2.000 MAK GERMANY 1.000 2.000 MAK GERMANY 1.000 2.000 ÁK HUNGARY 5.000 VLEP ITALY 1.000 4.000 VLEP ROMANIA 1.000 4.000 VLA SPAIN 1.000 4.000 VLA SWITZERLAN 1.000 4.000 WEL U.K. 1.000 4.000 VLE PORTUGAL 1.000 4.000 WI CROATIA 1.000 4.000 WI CROATIA 1.000

Predicted No Effect Concentration (PNEC) values

Component	CAS-No.	PNEC Limit	Exposure Route	Exposure Frequency	Remark
Calcium hydrate	1305-62-0	0.49 mg/cm2	Fresh Water		
		0.32 mg/cm ²	Marine water		
		1080 mg/kg	Soil (agricultural)		
		3 mg/cm2	Microorganisms 2 in sewage treatments		

Derived No Effect Level (DNEL) values

Component	CAS-No.	 Worker Profess ional		Exposure Route	Exposure Frequency Remark
Calcium hydrate	1305-62-0	4 mg/m3	4 mg/m3	Human Inhalation	Short Term, local effects
		1 mg/m3	1 mg/m3	Human Inhalation	Long Term, local effects

8.2. Exposure controls

Provide adequate ventilation. Where reasonably practicable, this should be achieved by the use of local exhaust ventilation and good general extraction.

Eye protection:

Use close fitting safety goggles, don't use eye lens.

Protection for skin:

Use suitable clothing that provides complete protection to the skin according to activity and exposure (EN 14605/EN 13982), e.g. overall, apron, safety shoes, suitable clothing.

Protection for hands:

There is no material or combination of materials for gloves that can guarantee unlimited resistance to any individual chemical or combination of chemicals.

For prolonged or repeated handling, use chemical resistant gloves.

Date 21/06/2023 Production Name FINITURA 756 Page n. 4 of 10

Suitable materials for safety gloves (EN 374/EN 16523); FKM (Fluorinated rubber): thickness >= 0.4 mm; permeation time >= 480 min.; NBR (Nitril rubber): thickness >= 0.4 mm; permeation time >= 480 min.

The choice of suitable gloves does not only depend on the material, but also on other quality characteristics that vary from one manufacturer to another and on the manner and times according to which the mixture is used.

Respiratory protection:

If workers are exposed to concentrations above the exposure limit they must use appropriate, certified respirators.

Particle filter device (EN 143): mask with filter P2.

Use respiratory protection where ventilation is insufficient or exposure is prolonged.

Environmental exposure controls:

See point 6.2

Hygienic and Technical measures

See section 7.

SECTION 9: Physical and chemical properties

9.1. Information on basic physical and chemical properties

Appearance: Powder Color: various Odour: Odourless

Melting point / freezing point: N.D.

Initial boiling point and boiling range: N.D.

Flammability: N.A.

Upper/lower flammability or explosive limits: N.D.

Flash point: N.A.

Auto-ignition temperature: N.D. Decomposition temperature: N.D.

pH: >=12.00 <=13.00 (50% in water dispersion)

Kinematic viscosity: N.A.

Relative density: 1300-1500 kg/m3 (Internal method)

Vapour density: N.A. Vapour pressure: N.D.

Solubility in water: partially soluble

Solubility in oil: N.A.

Partition coefficient (n-octanol/water): N.A.

Particle characteristics:

Based on the available data, the product does not contain nanomaterials.

9.2. Other information

Conductivity: N.D. Explosive properties: N.D. Oxidizing properties: N.D. Evaporation rate: N.A.

SECTION 10: Stability and reactivity

10.1. Reactivity

Stable under normal conditions

10.2. Chemical stability

Stable under normal conditions

10.3. Possibility of hazardous reactions

None.

10.4. Conditions to avoid

Keep this product in a dry place.

10.5. Incompatible materials

None in particular.

See chapter 10.3

10.6. Hazardous decomposition products

None.

No hazardous decomposition products when stored and handled correctly.

See chapter 5.2

SECTION 11: Toxicological information

11.1. Information on hazard classes as defined in Regulation (EC) No 1272/2008

Toxicological Information of the Preparation

Date 21/06/2023 Production Name FINITURA 756 Page n. 5 of 10

a) acute toxicity Not classified

Based on available data, the classification criteria are not met

b) skin corrosion/irritation The product is classified: Skin Irrit. 2(H315)
c) serious eye damage/irritation The product is classified: Eye Dam. 1(H318)
d) respiratory or skin sensitisation The product is classified: Skin Sens. 1(H317)

e) germ cell mutagenicity Not classified

Based on available data, the classification criteria are not met

f) carcinogenicity Not classified

Based on available data, the classification criteria are not met

g) reproductive toxicity Not classified

Based on available data, the classification criteria are not met

h) STOT-single exposure Not classified

Based on available data, the classification criteria are not met

i) STOT-repeated exposure Not classified

Based on available data, the classification criteria are not met

j) aspiration hazard Not classified

Based on available data, the classification criteria are not met

Toxicological information on main components of the mixture:

Portland cement clinker a) acute toxicity LD50 Skin Rabbit > 2000 mg/kg

(white)

Natural hydraulic lime a) acute toxicity LD50 Oral Rat > 2000 mg/kg

Calcium hydrate a) acute toxicity LD50 Oral Rat > 2000 mg/kg

LD50 Skin Rabbit > 2500 mg/kg

11.2. Information on other hazards

Endocrine disrupting properties:

No endocrine disruptor substances present in concentration >= 0.1%

SECTION 12: Ecological information

Adopt good working practices, so that the product is not released into the environment.

12.1. Toxicity

Eco-Toxicological Information:

Component

List of Eco-Toxicological properties of the product

Not classified for environmental hazards.

No data available for the product

List of Eco-Toxicological properties of the components

Natural hydraulic lime	CAS: 85117-09-	a) Aquatic acute toxicity:	LC50 Freshwater fish 50.60000 mg/l 96h -
,			J ,

Ecotox Data

5 - EINECS: calciumdihydroxide 285-561-1

Ident. Numb.

a) Aquatic acute

a) Aquatic acute toxicity: LC50 Marine water fish 457.00000 mg/l 96h - calciumdihydroxide

a) Aquatic acute toxicity: EC50 Freshwater invertebrates 49.10000 mg/l 48h - calciumdihydroxide

a) Aquatic acute toxicity: LC50 Marine water invertebrates 158.00000 mg/l 96h - calciumdihydroxide

e) Plant toxicity : EC50 Freshwater algae 184.57000 mg/l 72h - calciumdihydroxide

e) Plant toxicity : NOEC Freshwater algae $48.00000 \, \text{mg/l} \, 72\text{h} \, - \, \text{calciumdihydroxide}$

b) Aquatic chronic toxicity : NOEC Marine water invertebrates 32.00000 mg/l 96h - calciumdihydroxide

Date 21/06/2023 Production Name FINITURA 756 Page n. 6 of 10

- d) Terrestrial toxicity: NOEC Soil macroorganisms 2000.00000 mg/kg -calciumdihydroxide
- d) Terrestrial toxicity : NOEC Soil microorganisms 12000.00000 mg/kg $\,$ -calciumdihydroxide
- e) Plant toxicity: NOEC 1080.00000 mg/l calciumdihydroxide

Calcium hydrate CAS: 1305-62-0 a) Aquatic acute toxicity: LC50 Freshwater fish 50.6 mg/l 96h - EINECS: 215-

137-3

a) Aquatic acute toxicity: EC50 Freshwater invertebrates 49.1 mg/l 48h

a) Aquatic acute toxicity: EC50 Freshwater algae 184.57 mg/l 72h

b) Aquatic chronic toxicity: NOEC Marine water invertebrates 32 mg/l - 14d

b) Aquatic chronic toxicity: NOEC Freshwater algae 48 mg/l 72h

a) Aquatic acute toxicity: LC50 Marine water fish 457.00000 mg/l 96h

a) Aquatic acute toxicity : LC50 Marine water invertebrates 158.00000 mg/l $_{
m 96h}$

d) Terrestrial toxicity: NOEC Soil macroorganisms 2000.00000 mg/kg

d) Terrestrial toxicity: NOEC Soil microorganisms 12000.00000 mg/kg

e) Plant toxicity: NOEC 1080.00000 mg/kg

12.2. Persistence and degradability

NΑ

12.3. Bioaccumulative potential

N.A.

12.4. Mobility in soil

N.A.

12.5. Results of PBT and vPvB assessment

On the basis of available data, the product does not contain any PBT/vPvB in percentage $\geq 0.1\%$.

12.6. Endocrine disrupting properties

No endocrine disruptor substances present in concentration >= 0.1%

12.7. Other adverse effects

N.A.

SECTION 13: Disposal considerations

13.1. Waste treatment methods

Recover, if possible. Send to authorised disposal plants or for incineration under controlled conditions. In so doing, comply with the local and national regulations currently in force.

Do not allow it to enter drains or watercourses.

Dispose of containers contaminated by the product in accordance with local or national legal provisions.

SECTION 14: Transport information

Not classified as dangerous in the meaning of transport regulations.

14.1. UN number or ID number

N.A

14.2. UN proper shipping name

N.A.

14.3. Transport hazard class(es)

N.A.

14.4. Packing group

N.A.

14.5. Environmental hazards

N.A

14.6. Special precautions for user

N.A.

Road and Rail (ADR-RID):

N.A

Air (IATA):

Date 21/06/2023 Production Name FINITURA 756 Page n. 7 of 10

N.A.

Sea (IMDG):

N.A.

14.7. Maritime transport in bulk according to IMO instruments

N.A.

SECTION 15: Regulatory information

15.1. Safety, health and environmental regulations/legislation specific for the substance or mixture

Dir. 98/24/EC (Risks related to chemical agents at work)

Dir. 2000/39/EC (Occupational exposure limit values)

Directive 2010/75/EU

Regulation (EC) n. 1907/2006 (REACH)

Regulation (EC) n. 1272/2008 (CLP)

Regulation (EC) n. 790/2009 (ATP 1 CLP) and (EU) n. 758/2013

Regulation (EU) n. 2020/878

Regulation (EU) n. 286/2011 (ATP 2 CLP)

Regulation (EU) n. 618/2012 (ATP 3 CLP)

Regulation (EU) n. 487/2013 (ATP 4 CLP)

Regulation (EU) n. 944/2013 (ATP 5 CLP)

Regulation (EU) n. 605/2014 (ATP 6 CLP)

Regulation (EU) n. 2015/1221 (ATP 7 CLP) Regulation (EU) n. 2016/918 (ATP 8 CLP)

Regulation (EU) n. 2016/1179 (ATP 9 CLP)

Regulation (EU) n. 2017/776 (ATP 10 CLP)

Regulation (EU) n. 2018/669 (ATP 11 CLP)

Regulation (EU) n. 2018/1480 (ATP 13 CLP)

Regulation (EU) n. 2019/521 (ATP 12 CLP) Regulation (EU) n. 2020/217 (ATP 14 CLP)

Regulation (EU) n. 2020/1182 (ATP 15 CLP)

Regulation (EU) n. 2021/643 (ATP 16 CLP)

Restrictions related to the product or the substances contained according to Annex XVII Regulation (EC) 1907/2006 (REACH) and subsequent modifications:

Restrictions related to the product: None.

Restrictions related to the substances contained: 75

Provisions related to directive EU 2012/18 (Seveso III):

N.A.

Regulation (EU) No 649/2012 (PIC regulation)

No substances listed

German Water Hazard Class.

1: Low hazard to waters

SVHC Substances:

Code

On the basis of available data, the product does not contain any SVHC in percentage \geq 0.1%.

15.2. Chemical safety assessment

No Chemical Safety Assessment has been carried out for the mixture.

SECTION 16: Other information

Description

H315	Causes skin irritation.	
H317	May cause an allergic skin reaction.	
H318	Causes serious eye damage.	
H335	May cause respiratory irritation.	
Code	Hazard class and hazard category	Description
3.2/2	Skin Irrit. 2	Skin irritation, Category 2
3.3/1	Eye Dam. 1	Serious eye damage, Category 1
3.4.2/1	Skin Sens. 1	Skin Sensitisation, Category 1
3.4.2/1B	Skin Sens. 1B	Skin Sensitisation, Category 1B
3.8/3	STOT SE 3	Specific target organ toxicity — single exposure, Category 3

 Date
 21/06/2023
 Production Name
 FINITURA 756
 Page n. 8 of 10

Classification and procedure used to derive the classification for mixtures according to Regulation (EC) 1272/2008 [CLP]:

Classification according to Regulation Classification procedure (EC) Nr. 1272/2008

3.2/2 Calculation method
3.3/1 Calculation method
3.4.2/1 Calculation method

This document was prepared by a competent person who has received appropriate training.

Main bibliographic sources:

ECDIN - Environmental Chemicals Data and Information Network - Joint Research Centre, Commission of the European Communities

SAX's DANGEROUS PROPERTIES OF INDUSTRIAL MATERIALS - Eight Edition - Van Nostrand Reinold

Safety data sheets of raw materials suppliers.

CCNL - Appendix 1

The information contained herein is based on our state of knowledge at the above-specified date. It refers solely to the product indicated and constitutes no guarantee of particular quality.

It is the duty of the user to ensure that this information is appropriate and complete with respect to the specific use intended.

This MSDS cancels and replaces any preceding release.

Legend to abbreviations and acronyms used in the safety data sheet:

ACGIH: American Conference of Governmental Industrial Hygienists

ADR: European Agreement concerning the International Carriage of Dangerous Goods by Road.

ATE: Acute Toxicity Estimate

ATEmix: Acute toxicity Estimate (Mixtures)

BEI: Biological Exposure Index

CAS: Chemical Abstracts Service (division of the American Chemical Society).

CAV: Poison Center

CE: European Community

CLP: Classification, Labeling, Packaging.

CMR: Carcinogenic, Mutagenic and Reprotoxic

COV: Volatile Organic Compound

CSA: Chemical Safety Assessment

CSR: Chemical Safety Report

DNEL: Derived No Effect Level.

EC50: Half Maximal Effective Concentration

ECHA: European Chemicals Agency

EINECS: European Inventory of Existing Commercial Chemical Substances.

ES: Exposure Scenario

GefStoffVO: Ordinance on Hazardous Substances, Germany.

GHS: Globally Harmonized System of Classification and Labeling of Chemicals.

IARC: International Agency for Research on Cancer

IATA: International Air Transport Association.

IC50: half maximal inhibitory concentration

IMDG: International Maritime Code for Dangerous Goods.

LC50: Lethal concentration, for 50 percent of test population.

LD50: Lethal dose, for 50 percent of test population.

LDLo: Leathal Dose Low N.A.: Not Applicable

N/A: Not Applicable

N/D: Not defined/ Not available

N.D.: Not available

NIOSH: National Institute for Occupational Safety and Health

NOAEL: No Observed Adverse Effect Level

OSHA: Occupational Safety and Health Administration.

PBT: Persistent, Bioaccumulative and Toxic

PGK: Packaging Instruction

PNEC: Predicted No Effect Concentration.

PSG: Passengers

RID: Regulation Concerning the International Transport of Dangerous Goods by Rail.

STEL: Short Term Exposure limit.

STOT: Specific Target Organ Toxicity.

TLV: Threshold Limiting Value.

TLV-TWA: Threshold Limit Value for the Time Weighted Average 8 hour day. (ACGIH Standard).

Date 21/06/2023 Production Name FINITURA 756 Page n. 9 of 10

vPvB: Very Persistent, Very Bioaccumulative.

WGK: German Water Hazard Class.

 Date
 21/06/2023
 Production Name
 FINITURA 756
 Page n. 10 of 10



Version: 1.0/EN

Revision date: February 2013 Printing Date: May 2015

EXPOSURE SCENARIOS

The current document includes all relevant occupational and environmental exposure scenarios (ES) for the production and use of calcium dihydroxide as required under the REACH Regulation (Regulation (EC) No 1907/2006). For the development of the ES the Regulation and the relevant REACH Guidance have been considered. For the description of the covered uses and processes, the "R.12 – Use descriptor system" guidance (Version: 2, March 2010, ECHA-2010-G-05-EN), for the description and implementation of risk management measures (RMM) the "R.13 – Risk management measures" guidance (Version: 1.1, May 2008), for the occupational exposure estimation the "R.14 – Occupational exposure estimation" guidance (Version: 2, May 2010, ECHA-2010-G-09-EN) and for the actual environmental exposure assessment the "R.16 – Environmental Exposure Assessment" (Version: 2, May 2010, ECHA-10-G-06-EN) was used.

Methodology used for environmental exposure assessment

The environmental exposure scenarios only address the assessment at the local scale, including municipal sewage treatment plants (STPs) or industrial waste water treatment plants (WWTPs) when applicable, for industrial and professional uses as any effects that might occur is expected to take place on a local scale.

1) Professional uses (local scale)

The exposure and risk assessment is only relevant for the aquatic and terrestrial environment. The aquatic effect and risk assessment is determined by the pH effect. Nevertheless, the classical risk characterisation ratio (RCR), based on PEC (predicted environmental concentration) and PNEC (predicted no effect concentration) is calculated. The professional uses on a local scale refer to applications on agricultural or urban soil. The environmental exposure is assessed based on data and a modelling tool. The modelling FOCUS/ Exposit tool is used to assess terrestrial and aquatic exposure (typically conceived for biocidal applications).

Details and scaling approach indications are reported in the specific scenarios.

Methodology used for occupational exposure assessment

By definition an exposure scenario (ES) has to describe under which operational conditions (OC) and risk management measure (RMMs) the substance can be handled safely. This is demonstrated if the estimated exposure level is below the respective derived no-effect level (DNEL), which is expressed in the risk characterisation ratio (RCR). For workers, the repeated dose DNEL for inhalation as well as the acute DNEL for inhalation are based on the respective recommendations of the scientific committee on occupational exposure limits (SCOEL) being 1 mg/m³ and 4 mg/m³, respectively.

In cases where neither measured data nor analogous data are available, human exposure is assessed with the aid of a modelling tool. At the first tier screening level, the MEASE tool (http://www.ebrc.de/mease.html) is used to assess inhalation exposure according to the ECHA guidance (R.14).

Since the SCOEL recommendation refers to <u>respirable dust</u> while the exposure estimates in MEASE reflect the <u>inhalable</u> fraction, an additional safety margin is inherently included in the exposure scenarios below when MEASE has been used to derive exposure estimates.

Methodology used for consumer exposure assessment

By definition an ES has to describe under which conditions the substances, preparation or articles can be handled safely. In cases where neither measured data nor analogous data are available, exposure is assessed with the aid of a modelling tool.



Version: 1.0/EN

Revision date: February 2013 Printing Date: May 2015

For consumers, the repeated dose DNEL for inhalation as well as the acute DNEL for inhalation are based on the respective recommendations of the Scientific Committee on Occupational Exposure Limits (SCOEL), being 1 mg/m³ and 4 mg/m³, respectively.

For inhalation exposure to powders the data, derived from van Hemmen (van Hemmen, 1992: Agricultural pesticide exposure data bases for risk assessment. Rev Environ Contam Toxicol. 126: 1-85.), has been used to calculate the inhalation exposure. The inhalation exposure for consumers is estimated at 15 μ g/hr or 0.25 μ g/min. For larger tasks the inhalation exposure is expected to be higher. A factor of 10 is suggested when the product amount exceeds 2.5 kg, resulting in the inhalation exposure of 150 μ g/hr. To convert these values in mg/m³ a default value of 1.25 m³/hr for the breathing volume under light working conditions will be assumed (van Hemmen, 1992) giving 12 μ g/m³ for small tasks and 120 μ g/m³ for larger tasks.

When the preparation or substance is applied in granular form or as tablets, reduced exposure to dust was assumed. To take this into account if data about particle size distribution and attrition of the granule are lacking, the model for powder formulations is used, assuming a reduction in dust formation by 10 % according to Becks and Falks (Manual for the authorisation of pesticides. Plant protection products. Chapter 4 Human toxicology; risk operator, worker and bystander, version 1.0., 2006).

For dermal exposure and exposure to the eye a qualitative approach has been followed, as no DNEL could be derived for this route due to the irritating properties of calcium oxide. Oral exposure was not assessed as this is not a foreseeable route of exposure regarding the uses addressed.

Since the SCOEL recommendation refers to respirable dust while the exposure estimates by the model from van Hemmen reflect the inhalable fraction, an additional safety margin is inherently included in the exposure scenarios below, i.e. the exposure estimates are very conservative.

The exposure assessment of calcium dihydroxide professional and industrial and consumer use is performed and organized based on several scenarios. An overview of the scenarios and the coverage of substance life cycle is presented in Table 1.



Version: 1.0/EN

Table 1: Overview on exposure scenarios and coverage of substance life cycle

			Ide	entifi es	ed	Resultin g life cycle stage	Identified Use					Process	Article	Environmental
ES number	Exposure scenario title	Manufacture	Formulation	End use	Consumer	Service life (for articles)	Linked to Ident		Chemical Category (PC)	Product	category (PROC)	categor y (AC)	release category (ERC)	
9.1	Manufacture and industrial uses of aqueous solutions of lime substances	Х	х	x		х	1	3; 1, 2a, 2b, 4, 5, 6a, 6 9, 10, 11, 12, 13, 14, 17, 18, 19, 20, 23, 24		1, 2, 3, 7, 8, 9a, 9b, 14, 15, 16, 17, 18, 19 24, 25, 26, 27, 28, 29 33, 34, 35, 36, 37, 38), 20, 21, 23,), 30, 31, 32,	1, 2, 3, 4, 5, 7, 8a, 8b, 9, 10, 12, 13, 14, 15, 16, 17, 18, 19	5, 6, 7, 8,	1, 2, 3, 4, 5, 6a, 6b, 6c, 6d, 7, 12a, 12b, 10a, 10b, 11a, 11b
9.2	Manufacture and industrial uses of low dusty solids/powders of lime substances	X	Х	x		Х	2	3; 1, 2a, 2b, 4, 5, 6a, 6 9, 10, 11, 12, 13, 14, 17, 18, 19, 20, 23, 24	b, 7, 8, 15, 16,	1, 2, 3, 7, 8, 9a, 9b, 14, 15, 16, 17, 18, 19 24, 25, 26, 27, 28, 29 33, 34, 35, 36, 37, 38), 20, 21, 23,), 30, 31, 32,	1, 2, 3, 4, 5, 6, 7, 8a, 8b, 9, 10, 13, 14, 15, 16, 17, 18, 19, 21, 22, 23, 24, 25, 26, 27a, 27b	1, 2, 3, 4, 5, 6, 7, 8,	6c, 6d, 7, 12a, 12b,
9.3	Manufacture and industrial uses of medium dusty solids/powders of lime substances	X	Х	x		X	3	3; 1, 2a, 2b, 4, 5, 6a, 6 9, 10, 11, 12, 13, 14, 17, 18, 19, 20, 23, 24		1, 2, 3, 7, 8, 9a, 9b, 14, 15, 16, 17, 18, 19 24, 25, 26, 27, 28, 29 33, 34, 35, 36, 37, 38	0, 20, 21, 23, 0, 30, 31, 32,	1, 2, 3, 4, 5, 7, 8a, 8b, 9, 10, 13, 14, 15, 16, 17, 18, 19, 22, 23, 24, 25, 26, 27a, 27b	1, 2, 3, 4, 5, 6, 7, 8,	6c, 6d, 7, 12a, 12b,



Version: 1.0/EN

			Identified uses		Resultin g life cycle stage	Identified Use				Process	Article	Environmental	
ES number	Exposure scenario title	Manufacture	Formulation	End use	Consumer	Service life (for articles)	Linked to Iden		Chemical Category (PC	Product)	category (PROC)	categor y (AC)	release category (ERC)
9.4	Manufacture and industrial uses of high dusty solids/powders of lime substances	X	x	x		Х	4	3; 1, 2a, 2b, 4, 5, 6a, 6b, 7, 8 9, 10, 11, 12, 13, 14, 15, 16 17, 18, 19, 20, 23, 24	1, 2, 3, 7, 8, 9a, 1 14, 15, 16, 17, 18, 24, 25, 26, 27, 28, 33, 34, 35, 36, 37	29, 30, 31, 32,	1, 2, 3, 4, 5, 7, 8a, 8b, 9, 10, 13, 14, 15, 16, 17, 18, 19, 22, 23, 24, 25, 26, 27a, 27b	5, 6, 7, 8,	6c, 6d, 7, 12a, 12b,
9.5	Manufacture and industrial uses of massive objects containing lime substances	X	x	x		Х	5	3; 1, 2a, 2b, 4, 5, 6a, 6b, 7, 8 9, 10, 11, 12, 13, 14, 15, 16 17, 18, 19, 20, 23, 24	1, 2, 3, 7, 8, 9a, 1, 14, 15, 16, 17, 18, 24, 25, 26, 27, 28, 33, 34, 35, 36, 37	9b, 11, 12, 13, 19, 20, 21, 23, 29, 30, 31, 32, 38, 39, 40	6, 14, 21, 22, 23, 24, 25	1, 2, 3, 4, 5, 6, 7, 8, 10, 11, 13	1, 2, 3, 4, 5, 6a, 6b, 6c, 6d, 7, 12a, 12b, 10a, 10b, 11a, 11b
9.6	Professional uses of aqueous solutions of lime substances		х	х		Х	6	22; 1, 5, 6a, 6b, 7, 10, 11, 12 13, 16, 17, 18, 19, 20, 23, 24	1, 2, 3, 7, 8, 9a, 9 14, 15, 16, 17, 18, 9 24, 25, 26, 27, 28, 33, 34, 35, 36, 37	19, 20, 21, 23, 29, 30, 31, 32,	2, 3, 4, 5, 8a, 8b, 9, 10, 12, 13, 15, 16, 17, 18, 19	1, 2, 3, 4, 5, 6, 7, 8, 10, 11, 13	2, 8a, 8b, 8c, 8d, 8e, 8f



Version: 1.0/EN

				Identified uses		Resultin g life cycle stage	_			e Chemical Product		Process	Article	Environmental
scenario title Professional	Exposure scenario title	Manufacture	Formulation	End use	Consumer	Service life (for articles)	Linked to Identified			Chemical Category (PC)	Product	category (PROC)	categor y (AC)	release category (ERC)
9.7	Professional uses of low dusty solids/powders of lime substances		х	x		x	7	22; 1, 5, 6a, 6b, 7, 10, 11, 1 13, 16, 17, 18, 19, 20, 23, 2	2, 24 2	1, 2, 3, 7, 8, 9a, 9b, 1 14, 15, 16, 17, 18, 19, 24, 25, 26, 27, 28, 29, 33, 34, 35, 36, 37, 38,	20, 21, 23, 30, 31, 32,	2, 3, 4, 5, 8a, 8b, 9, 10, 13, 15, 16, 17, 18, 19, 21, 25, 26	1, 2, 3, 4, 5, 6, 7, 8, 10, 11, 13	2, 8a, 8b, 8c, 8d, 8e, 8f
9.8	Professional uses of medium dusty solids/powders of lime substances		Х	x		Х	8	22; 1, 5, 6a, 6b, 7, 10, 11, 1 13, 16, 17, 18, 19, 20, 23, 2	24 2	1, 2, 3, 7, 8, 9a, 9b, 1 14, 15, 16, 17, 18, 19, 24, 25, 26, 27, 28, 29, 33, 34, 35, 36, 37, 38,	20, 21, 23, 30, 31, 32,	2, 3, 4, 5, 8a, 8b, 9, 10, 13, 15, 16, 17, 18, 19, 25, 26	1, 2, 3, 4, 5, 6, 7, 8, 10, 11, 13	2, 8a, 8b, 8c, 8d, 8e, 8f, 9a, 9b
9.9	Professional uses of high dusty solids/powders of lime substances		Х	x		X	9	22; 1, 5, 6a, 6b, 7, 10, 11, 1 13, 16, 17, 18, 19, 20, 23, 2	24 2	1, 2, 3, 7, 8, 9a, 9b, 1 14, 15, 16, 17, 18, 19, 24, 25, 26, 27, 28, 29, 33, 34, 35, 36, 37, 38,	11, 12, 13, 20, 21, 23, 30, 31, 32, , 39, 40	2, 3, 4, 5, 8a, 8b, 9, 10, 13, 15, 16, 17, 18, 19, 25, 26	1, 2, 3, 4, 5, 6, 7, 8, 10, 11, 13	2, 8a, 8b, 8c, 8d, 8e, 8f



Version: 1.0/EN

Profe		Exposure		Identified uses		Resultin g life cycle stage	tified Use	Sector of use		Process	Article	Environmental
	Exposure scenario title	Manufacture	Formulation	End use	Consumer	Service life (for articles)	Linked to Identified Use	Sector of use category (SU)	Chemical Product Category (PC)	category (PROC)	categor y (AC)	release category (ERC)
9.10	Professional use of lime substances in soil treatment		х	Х			10	22	9b	5, 8b, 11, 26		2, 8a, 8b, 8c, 8d, 8e, 8f
9.11	Professional uses of articles/containe rs containing lime substances			х		Х	11	22; 1, 5, 6a, 6b, 7, 10, 11, 12, 13, 16, 17, 18, 19, 20, 23, 24		0, 21, 24, 25	1, 2, 3, 4, 5, 6, 7, 8, 10, 11, 13	10a, 11a, 11b, 12a, 12b
9.12	Consumer use of building and construction material (DIY)				Х		12	21	9b, 9a			8
9.13	Consumer use of CO ₂ absorbent in breathing apparatuses				Х		13	21	2			8



Version: 1.0/EN

			lde use	ntifi es	ed	Resultin g life cycle stage	_			Process	Article	Environmental
ES number	Exposure scenario title	Manufacture	Formulation	End use	Consumer	Service life (for articles)	Linked to Identified	Sector of use category (SU)	Chemical Product Category (PC)	category (PROC)	categor y (AC)	release category (ERC)
9.14	Consumer use of garden lime/fertilizer				х		14	21	20, 12			8e
9.15	Consumer use of lime substances as water treatment chemicals in aquaria				х		15	21	20, 37			8
9.16	Consumer use of cosmetics containing lime substances				Х		16	21	39			8



Version: 1.0/EN

Revision date: February 2013 Printing Date: May 2015

ES number 9.9: Professional uses of high dusty solids/ powders of lime substances

ilme substand	Jes		
Exposure Scenari	o Format (1) addressing uses carried out	by workers	
1. Title			
Free short title	Professional uses of high dusty solids/powders of lim	e substances	
Systematic title based on use descriptor	SU22, SU1, SU5, SU6a, SU6b, SU7, SU10, SU11, SU12, SU13, SU16, SU17, SU18, SU19, SU20, SU23, SU24 PC1, PC2, PC3, PC7, PC8, PC9a, PC9b, PC11, PC12, PC13, PC14, PC15, PC16, PC17, PC18, PC19, PC20, PC21, PC23, PC24, PC25, PC26, PC27, PC28, PC29, PC30, PC31, PC32, PC33, PC34, PC35, PC36, PC37, PC39, PC40 AC1, AC2, AC3, AC4, AC5, AC6, AC7, AC8, AC10, AC11, AC13 (appropriate PROCs and ERCs are given in Section 2 below)		
Processes, tasks and/or activities covered	Processes, tasks and/or activities covered are descril		
Assessment Method	The assessment of inhalation exposure is based of environmental assessment is based on FOCUS-Expo	on the exposure estimation tool MEASE. The sit.	
2. Operational cor	ditions and risk management measures		
PROC/ERC	REACH definition	Involved tasks	
PROC 2	Use in closed, continuous process with occasional controlled exposure		
PROC 3	Use in closed batch process (synthesis or formulation)		
PROC 4	Use in batch and other process (synthesis) where opportunity for exposure arises		
PROC 5	Mixing or blending in batch processes for formulation of preparations and articles (multistage and/or significant contact)		
PROC 8a	Transfer of substance or preparation (charging/discharging) from/to vessels/large containers at non-dedicated facilities		
PROC 8b	Transfer of substance or preparation (charging/discharging) from/to vessels/large containers at dedicated facilities		
PROC 9	Transfer of substance or preparation into small containers (dedicated filling line, including weighing)		
PROC 10	Roller application or brushing	Further information is provided in the ECHA	
PROC 11	Non industrial spraying	Guidance on information requirements and chemical safety assessment, Chapter R.12:	
PROC 13	Treatment of articles by dipping and pouring	Use descriptor system (ECHA-2010-G-05-EN).	
PROC 15	Use as laboratory reagent		
PROC 16	Using material as fuel sources, limited exposure to unburned product to be expected		
PROC 17	Lubrication at high energy conditions and in partly open process	partly	
PROC 18	Greasing at high energy conditions		
PROC 19	Hand-mixing with intimate contact and only PPE available		
PROC 25	Other hot work operations with metals		
PROC 26	Handling of solid inorganic substances at ambient temperature		
ERC2, ERC8a, ERC8b, ERC8c, ERC8d, ERC8e, ERC8f	Wide dispersive indoor and outdoor use of reactive substances or processing aids in open systems		



Version: 1.0/EN

Revision date: February 2013 Printing Date: May 2015

2.1 Control of workers exposure

Product characteristic

According to the MEASE approach, the substance-intrinsic emission potential is one of the main exposure determinants. This is reflected by an assignment of a so-called fugacity class in the MEASE tool. For operations conducted with solid substances at ambient temperature the fugacity is based on the dustiness of that substance. Whereas in hot metal operations, fugacity is temperature based, taking into account the process temperature and the melting point of the substance. As a third group, high abrasive tasks are based on the level of abrasion instead of the substance intrinsic emission potential.

PROC	Use in preparation	Content in preparation	Physical form	Emission potential
All applicable PROCs	not restricted		solid/powder	high

Amounts used

The actual tonnage handled per shift is not considered to influence the exposure as such for this scenario. Instead, the combination of the scale of operation (industrial vs. professional) and level of containment/automation (as reflected in the PROC) is the main determinant of the process intrinsic emission potential.

Frequency and duration of use/exposure

PROC	Duration of exposure
PROC 4, 5, 8a, 8b, 9, 10, 16, 17, 18, 19, 26	≤ 240 minutes
PROC 11	≤ 60 minutes
All other applicable PROCs	480 minutes (not restricted)

Human factors not influenced by risk management

The shift breathing volume during all process steps reflected in the PROCs is assumed to be 10 m³/shift (8 hours).

Other given operational conditions affecting workers exposure

Operational conditions like process temperature and process pressure are not considered relevant for occupational exposure assessment of the conducted processes. In process steps with considerably high temperatures (i.e. PROC 22, 23, 25), the exposure assessment in MEASE is however based on the ratio of process temperature and melting point. As the associated temperatures are expected to vary within the industry the highest ratio was taken as a worst case assumption for the exposure estimation. Thus all process temperatures are automatically covered in this exposure scenario for PROC 22, 23 and PROC 25.

Technical conditions and measures at process level (source) to prevent release

Risk management measures at the process level (e.g. containment or segregation of the emission source) are generally not required in the processes.

Technical conditions and measures to control dispersion from source towards the worker

PROC	Level of separation	Localised controls (LC)	Efficiency of LC (according to MEASE)	Further information
PROC 4, 5, 8a, 8b, 9, 11, 16, 26	Any potentially required separation of workers from the emission source is indicated	exhaust	72 %	-
PROC 17, 18	above under "Frequency and duration of exposure". A reduction of exposure duration can be	exhaust	87 %	-
PROC 19	pressure) control rooms or by	not applicable	na	only in well ventilated rooms or outdoors (efficiency 50 %)
All other applicable PROCs	removing the worker from workplaces involved with relevant exposure.	not required	na	-

Organisational measures to prevent /limit releases, dispersion and exposure

Avoid inhalation or ingestion. General occupational hygiene measures are required to ensure a safe handling of the substance. These measures involve good personal and housekeeping practices (i.e. regular cleaning with suitable cleaning devices), no eating and smoking at the workplace, the wearing of standard working clothes and shoes unless otherwise stated below. Shower and change clothes at end of work shift. Do not wear contaminated clothing at home. Do not blow dust off with compressed air.



Version: 1.0/EN

Revision date: February 2013 Printing Date: May 2015

Conditions and measures related to personal protection, hygiene and health evaluation					
PROC	Specification of respiratory protective equipment (RPE)	RPE efficiency (assigned protection factor, APF)	Specification of gloves	Further personal protective equipment (PPE)	
PROC 9, 26	FFP1 mask	APF=4		Eye protection equipment (e.g.	
PROC 11, 17, 18, 19	FFP3 mask	APF=20	Since calcium	goggles or visors) must be worn, unless	
PROC 25	FFP2 mask	APF=10	dihydroxide is classified as irritating	potential contact with the eye can be excluded	
All other applicable PROCs	FFP2 mask	APF=10	to skin, the use of protective gloves is mandatory for all process steps.	by the nature and type of application (i.e closed process) Additionally, face protection, protective clothing and safety shoes are required to be worn as appropriate.	

Any RPE as defined above shall only be worn if the following principles are implemented in parallel: The duration of work (compare with "duration of exposure" above) should reflect the additional physiological stress for the worker due to the breathing resistance and mass of the RPE itself, due to the increased thermal stress by enclosing the head. In addition, it shall be considered that the worker's capability of using tools and of communicating are reduced during the wearing of RPE.

For reasons as given above, the worker should therefore be (i) healthy (especially in view of medical problems that may affect the use of RPE), (ii) have suitable facial characteristics reducing leakages between face and mask (in view of scars and facial hair). The recommended devices above which rely on a tight face seal will not provide the required protection unless they fit the contours of the face properly and securely.

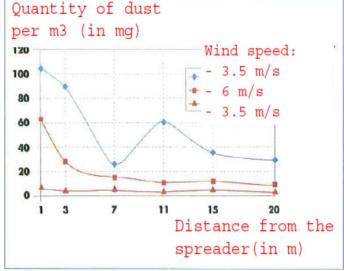
The employer and self-employed persons have legal responsibilities for the maintenance and issue of respiratory protective devices and the management of their correct use in the workplace. Therefore, they should define and document a suitable policy for a respiratory protective device programme including training of the workers.

An overview of the APFs of different RPE (according to BS EN 529:2005) can be found in the glossary of MEASE.

- only relevant for agricultural soil protection

Product characteristics

Drift: 1% (very worst-case estimate based on data from dust measurements in air as a function of the distance from application)



(Figure taken from: Laudet, A. et al., 1999)

Amounts used

Ca(OH)2 2,244 kg/ha

Frequency and duration of use

1 day/year (one application per year). Multiple applications during the year are allowed, provided the total yearly amount of 2,244 kg/ha is not exceeded (CaOH2)



Version: 1.0/EN

Revision date: February 2013 Printing Date: May 2015

Environment factors not influenced by risk management

Volume of surface water: 300 L/m2

Field surface area: 1 ha

Other given operational conditions affecting environmental exposure

Outdoor use of products Soil mixing depth: 20 cm

Technical conditions and measures at process level (source) to prevent release

There are no direct releases to adjacent surface waters.

Technical conditions and measures to reduce or limit discharges, air emissions and releases to soil

Drift should be minimised.

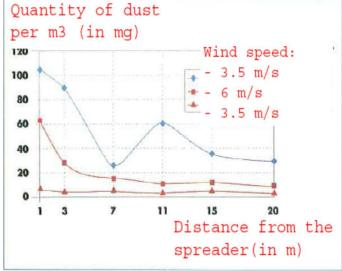
Organizational measures to prevent/limit release from site

In line with the requirements for good agricultural practice, agricultural soil should be analysed prior to application of lime and the application rate should be adjusted according to the results of the analysis.

2.2 Control of environmental exposure – only relevant for soil treatment in civil engineering

Product characteristics

Drift: 1% (very worst-case estimate based on data from dust measurements in air as a function of the distance from application)



(Figure taken from: Laudet, A. et al., 1999)

Amounts used

Ca(OH)2 238,208 kg/ha

Frequency and duration of use

1 day/year and only once in a lifetime. Multiple applications during the year are allowed, provided the total yearly amount of 238,208 kg/ha is not exceeded (CaOH2)

Environment factors not influenced by risk management

Field surface area: 1 ha

Other given operational conditions affecting environmental exposure

Outdoor use of products Soil mixing depth: 20 cm



Version: 1.0/EN

Revision date: February 2013 Printing Date: May 2015

Technical conditions and measures at process level (source) to prevent release

Lime is only applied onto the soil in the technosphere zone before road construction. There are no direct releases to adjacent surface waters.

Technical onsite conditions and measures to reduce or limit discharges, air emissions and releases to soil

Drift should be minimised.

3. Exposure estimation and reference to its source

Occupational exposure

The exposure estimation tool MEASE was used for the assessment of inhalation exposure. The risk characterisation ratio (RCR) is the quotient of the refined exposure estimate and the respective DNEL (derived no-effect level) and has to be below 1 to demonstrate a safe use. For inhalation exposure, the RCR is based on the DNEL for calcium dihydroxide of 1 mg/m³ (as respirable dust) and the respective inhalation exposure estimate derived using MEASE (as inhalable dust). Thus, the RCR includes an additional safety margin since the respirable fraction being a sub-fraction of the inhalable fraction according to EN 481

PROC	Method used for inhalation exposure assessment	Inhalation exposure estimate (RCR)	Method used for dermal exposure assessment	Dermal exposure estimate (RCR)
PROC 2, 3, 4, 5, 8a, 8b, 9, 10, 11, 13, 15, 16, 17, 18, 19, 25, 26		<1 mg/m³ (0.5 – 0.825)	irritating to skin, deri minimised as far as DNEL for dermal effec	droxide is classified as mal exposure has to be technically feasible. A cts has not been derived. The is not assessed in this

Environmental exposure for agricultural soil protection

The PEC calculation for soil and surface water was based on the FOCUS soil group (FOCUS, 1996) and on the "draft guidance on the calculation of predicted environmental concentration values (PEC) of plant protection products for soil, ground water, surface water and sediment (Kloskowksi et al., 1999). The FOCUS/EXPOSIT modelling tool is preferred to the EUSES as it is more appropriate for agricultural-like application as in this case where parameter as the drift needs to be included in the modelling. FOCUS is a model typically developed for biocidal applications and was further elaborated on the basis of the German EXPOSIT 1.0 model, where parameters such as drifts can be improved according to collected data: once applied on the soil, calcium dihydroxide can indeed migrate then towards surface waters, via drift.

the son, calcium amydroxide can indeed migrate their towards surface waters, via difft.				
Environmental emissions	See amounts used			
Exposure concentration in waste water treatment plant (WWTP)	Not relevant for agricultural soil protection			
Exposure	Substance	PEC (ug/L)	PNEC (ug/L)	RCR
concentration in aquatic pelagic compartment	Ca(OH)2	7.48	490	0.015
Exposure concentration in sediments	As described above, no exposure of surface water nor sediment to lime is expected. Further, in natural waters the hydroxide ions react with HCO3- to form water and CO32 CO32- forms CaCO3 by reacting with Ca2+. The calcium carbonate precipitates and deposits on the sediment. Calcium carbonate is of low solubility and a constituent of natural soils.			
Exposure	Substance	PEC (mg/L)	PNEC (mg/L)	RCR
concentrations in soil and groundwater	Ca(OH)2	660	1080	0.61
Exposure concentration in atmospheric compartment	This point is not relevant. Calcium dihydroxide is not volatile. The vapour pressures is below 10 ⁻⁵ Pa.			
Exposure concentration relevant for the food chain (secondary poisoning)	This point is not relevant because environment. The uses covered do and OH-) in the environment.			



Version: 1.0/EN

Revision date: February 2013 Printing Date: May 2015

Environmental exposure for soil treatment in civil engineering

The soil treatment in civil engineering scenario is based on a road border scenario. At the special road border technical meeting (Ispra, September 5, 2003), EU Member States and industry agreed on a definition for a "road technosphere". The road technosphere can be defined as "the engineered environment that carries the geotechnical functions of the road in connection with its structure, operation and maintenance including the installations to ensure road safety and manage run off. This technosphere, which includes the hard and soft shoulder at the edge of the carriageway, is vertically dictated by the groundwater watertable. The road authority has responsibility for this road technosphere including road safety, road support, prevention of pollution and water management". The road technosphere was therefore excluded as assessment endpoint for risk assessment for the purpose of the existing/new substances regulations. The target zone is the zone beyond the technosphere, to which the environmental risk assessment applies.

The PEC calculation for soil was based on the FOCUS soil group (FOCUS, 1996) and on the "draft guidance on the calculation of predicted environmental concentration values (PEC) of plant protection products for soil, ground water, surface water and sediment (Kloskowksi et al., 1999). The FOCUS/EXPOSIT modelling tool is preferred to the EUSES as it is more appropriate for agricultural-like application as in this case where parameter as the drift needs to be included in the modelling. FOCUS is a model typically developed for biocidal applications and was further elaborated on the basis of the German EXPOSIT 1.0 model, where parameters such as drifts can be improved according to collected data.

where parameters such	as drifts can be improved according	j to collected data	l.	
Environmental emissions	See amounts used			
Exposure concentration in waste water treatment plant (WWTP)	Not relevant for road border scenario			
Exposure concentration in aquatic pelagic compartment	Not relevant for road border scenario			
Exposure concentration in sediments	Not relevant for road border scenario			
Exposure concentrations in soil	Substance	Substance PEC (mg/L) PNEC (mg/L) RCR		
and groundwater	Ca(OH)2	701	1080	0.65
Exposure concentration in atmospheric compartment	This point is not relevant. Calcium dihydroxide is not volatile. The vapour pressures is below 10 ⁻⁵ Pa.			
Exposure concentration relevant for the food chain (secondary poisoning)	This point is not relevant because environment. The uses covered do and OH-) in the environment.			

Environmental exposure for other uses

For all other uses, no quantitative environmental exposure assessment is carried because

- The operational conditions and risk management measures are less stringent than those outlined for agricultural soil
 protection or soil treatment in civil engineering
- Lime is an ingredient and chemically bound into a matrix. Releases are negligible and insufficient to cause a pH-shift in soil, wastewater or surface water
- Lime is specifically used to release CO2-free breathable air, upon reaction with CO2. Such applications only relates
 to the air compartment, where the lime properties are exploited
- Neutralisation/pH-shift is the intended use and there are no additional impacts beyond those desired.



Version: 1.0/EN

Revision date: February 2013 Printing Date: May 2015

4. Guidance to DU to evaluate whether he works inside the boundaries set by the ES

The DU works inside the boundaries set by the ES if either the proposed risk management measures as described above are met or the downstream user can demonstrate on his own that his operational conditions and implemented risk management measures are adequate. This has to be done by showing that they limit the inhalation and dermal exposure to a level below the respective DNEL (given that the processes and activities in question are covered by the PROCs listed above) as given below. If measured data are not available, the DU may make use of an appropriate scaling tool such as MEASE (www.ebrc.de/mease.html) to estimate the associated exposure. The dustiness of the substance used can be determined according to the MEASE glossary. For example, substances with a dustiness less than 2.5 % according to the Rotating Drum Method (RDM) are defined as "low dusty", substances with a dustiness less than 10 % (RDM) are defined as "medium dusty" and substances with a dustiness ≥10 % are defined as "high dusty".

DNEL_{inhalation}: 1 mg/m³ (as respirable dust)

Important note: The DU has to be aware of the fact that apart from the long-term DNEL given above, a DNEL for acute effects exists at a level of 4 mg/m³. By demonstrating a safe use when comparing exposure estimates with the long-term DNEL, the acute DNEL is therefore also covered (according to R.14 guidance, acute exposure levels can be derived by multiplying long-term exposure estimates by a factor of 2). When using MEASE for the derivation of exposure estimates, it is noted that the exposure duration should only be reduced to half-shift as a risk management measure (leading to an exposure reduction of 40 %).



Version: 1.0/EN

Revision date: February 2013 Printing Date: May 2015

ES number 9.12: Consumer use of building and construction material (DIY – do it yourself)

(Dir - do it ye							
Exposure Scenario	Forma	t (2) add	ressin	g uses carried out	by consul	mers	
1. Title							
Free short title				Consumer use of bu	lding and co	nstruction materi	al
Systematic title based	on use	descript	or	Consumer use of building and construction material SU21, PC9a, PC9b, ERC8c, ERC8d, ERC8e, ERC8f			
				Handling (mixing and	I filling) of po	owder formulation	ns
Processes, tasks activ	vities c	overed		Application of liquid,			
				Human health:	-	-	
							oral and dermal exposure
Assessment Method*							osure to dust has been
				assessed by the Dut	ch model (va	an Hemmen, 199	2).
				Environment:			
O Out and Constitution	1242			A qualitative justifica		nent is provided.	
2. Operational cor						<u> </u>	
RMM				ated risk management			
PC/ERC					rticle categ	jories (AC) and	environmental release
		Categorie			z limo oubote	2000	
PC 9a, 9b				g of powder containing e plaster, putty or slurr			
1 0 0a, 00		Post-appl			y to the wall	o or coming.	
		Wide disn	ersive in	ndoor use resulting in	nclusion into	o or onto a matrix	
EDC 00 0d 00 0f		Wide disp	ersive o	utdoor use of process	ing aids in o	pen systems	
ERC 8c, 8d, 8e, 8f		Wide disp	ersive o	utdoor use of reactive	substances	in open systems	
		Wide disp	ersive o	utdoor use resulting in	inclusion in	ito or onto a matr	ix
2.1 Control of consumers exposure							
Product characteristic							
Description of the		entration	of the	Physical state o	Dustine	ss (if relevant)	Packaging design
preparation	subst		the	the preparation			
	prepa						
Lime substance	100 %			Solid, powder		edium and low,	Bulk in bags of up to
Plaster, Mortar	20-40°	%		Solid, powder	lime	ng on the kind of substance	35 kg.
						e value from	
						ct sheet see	
					section 9		
Plaster, Mortar	20-40°	%		Pasty	-	,	-
Putty, filler	30-55	%		Pasty, highly	/ -		In tubes or buckets
				viscous, thick liquid			
Pre-mixed lime wash	~30%			Solid, powder	High - lo		Bulk in bags of up to
paint						e value from	35 kg.
						ct sheet see	
Lime wash paint/milk	~ 30 %	/		Milk of lime	section 9	1.U.3)	_
of lime preparation	~ 30 %	0		Milk of lime preparation	,		_
Amounts used				propulation			
Description of	the	Amoun	t used i	per event			
preparation							
Filler, putty		250 g –	1 kg po	wder (2:1 powder wat	er)		
				rmine, because the amount is heavily dependent on the depth and size of the			
holes to be fille							
Plaster/lime wash paint ~ 25 kg depend		ing on the size of the	oom, wall to	be treated.			
Floor/wall equalizer ~ 25 kg depend Frequency and duration of use/exposure			ing on the size of the	oom, wall to	be equalized.		
	on of us	e/exposu		on of ovnocure need	ront	from to see of a	wonto
Description of task				on of exposure per e		frequency of e	vents
Mixing and loading of	lime co	ntaining	1.33 Chante	min (DIY¹-fact she	loading of	2/year (DIV1 fa	rt sheet)
powder.			powde	er 2.4.2 Mixing and loading of 2/year (DIY¹ fact sheet)		or oricor)	
Application of lime pl	aster. r	outty or					
slurry to the walls or cei		, 0.	Severa	Il minutes - hours		2/year (DIY1 fac	ct sneet)
,							



Version: 1.0/EN

Revision date: February 2013 Printing Date: May 2015

Human factors not influenced by risk management				
Description of the task	Population exposed	Breathing rate	Exposed body part	Corresponding skin area [cm²]
Handling of powder	Adult	1.25 m³/hr	Half of both hands	430 (DIY1 fact sheet)
Application of liquid, pasty lime preparations.	Adult	NR	Hands and forearms	1900 (DIY¹ fact sheet)

Other given operational conditions affecting consumers exposure

Description of the task	Indoor/outdoor	Room volume	Air exchange rate
Handling of powder	indoor	1 m³ (personal space, small	0.6 hr ⁻¹ (unspecified room)
		area around the user)	
Application of liquid, pasty lime preparations.	indoor	NR	NR

Conditions and measures related to information and behavioural advice to consumers

In order to avoid health damage DIYers should comply with the same strict protective measures which apply to professional workplaces:

- Change wet clothing, shoes and gloves immediately.
- Protect uncovered areas of skin (arms, legs, face): there are various effective skin protection products which should be used in accordance with a skin protection plan (skin protection, cleansing and care). Cleanse the skin thoroughly after the work and apply a care product.

 Conditions and measures related to personal protection and hygiene

In order to avoid health damage DIYers should comply with the same strict protective measures which apply to professional workplaces:

- When preparing or mixing building materials, during demolition or caulking and, above all, during overhead work, wear protective goggles as well as face masks during dusty work.
- Choose work gloves carefully. Leather gloves become wet and can facilitate burns. When working in a wet environment, cotton gloves with plastic covering (nitrile) are better. Wear gauntlet gloves during overhead work because they can considerably reduce the amount of humidity which permeates the working clothes.

2.2 Control of environmental exposure

Product characteristics

Not relevant for exposure assessment

Amounts used*

Not relevant for exposure assessment

Frequency and duration of use

Not relevant for exposure assessment

Environment factors not influenced by risk management

Default river flow and dilution

Other given operational conditions affecting environmental exposure

Direct discharge to the wastewater is avoided.

Conditions and measures related to municipal sewage treatment plant

Default size of municipal sewage system/treatment plant and sludge treatment technique

Conditions and measures related to external treatment of waste for dispo

Not relevant for exposure assessment

Conditions and measures related to external recovery of waste

Not relevant for exposure assessment

Exposure estimation and reference to its source

The risk characterisation ratio (RCR) is the quotient of the refined exposure estimate and the respective DNEL (derived noeffect level) and is given in parentheses below. For inhalation exposure, the RCR is based on the acute DNEL for lime substances of 4 mg/m3 (as respirable dust) and the respective inhalation exposure estimate (as inhalable dust). Thus, the RCR includes an additional safety margin since the respirable fraction is a sub-fraction of the inhalable fraction according to EN 481. Since limes are classified as irritating to skin and eyes a qualitative assessment has been performed for dermal exposure and exposure to the eye.



Version: 1.0/EN

Revision date: February 2013 Printing Date: May 2015

Human exposu	re	
Handling of po	wder	
Route exposure	of Exposure estimate	Method used, comments
Oral	-	Qualitative assessment Oral exposure does not occur as part of the intended product use.
Dermal	small task: 0.1 μg/cm² (-) large task: 1 μg/cm² (-)	Qualitative assessment If risk reduction measures are taken into account no human exposure is expected. However, dermal contact to dust from loading of lime substances or direct contact to the lime cannot be excluded if no protective gloves are worn during application. This may occasionally result in mild irritation easily avoided by prompt rinsing with water. Quantitative assessment The constant rate model of ConsExpo has been used. The contact rate to dust formed while pouring powder has been taken from the DIY¹-fact sheet (RIVM report 320104007).
Eye	Dust	Qualitative assessment If risk reduction measures are taken into account no human exposure is expected. Dust from loading of the lime substances cannot be excluded if no protective goggles are used. Prompt rinsing with water and seeking medical advice after accidental exposure is advisable.
Inhalation	Small task: 12 µg/m³ (0.003) Large task: 120 µg/m³ (0.03)	Quantitative assessment Dust formation while pouring the powder is addressed by using the dutch model (van Hemmen, 1992, as described in section 9.0.3.1 above).
Application of I	liquid, pasty lime preparations.	,
Route exposure	of Exposure estimate	Method used, comments
Oral	-	Qualitative assessment Oral exposure does not occur as part of the intended product use.
Dermal	Splashes	Qualitative assessment If risk reduction measures are taken into account no human exposure is expected. However, splashes on the skin cannot be excluded if no protective gloves are worn during the application. Splashes may occasionally result in mild irritation easily avoided by immediate rinsing of the hands with water.
Eye	Splashes	Qualitative assessment If appropriate goggles are worn no exposure to the eyes needs to be expected. However, splashes into the eyes cannot be excluded if no protective goggles are worn during the application of liquid or pasty lime preparations, especially during overhead work. Prompt rinsing with water and seeking medical advice after accidental exposure is advisable.
Inhalation	-	Qualitative assessment Not expected, as the vapour pressure of limes in water is low and generation of mists or aerosols does not take place.

Post-application exposure

No relevant exposure will be assumed as the aqueous lime preparation will quickly convert to calcium carbonate with carbon dioxide from the atmosphere.

Environmental exposure

Referring to the OC/RMMs related to the environment to avoid discharging lime solutions directly into municipal wastewater, the pH of the influent of a municipal wastewater treatment plant is circum-neutral and therefore, there is no exposure to the biological activity. The influent of a municipal wastewater treatment plant is often neutralized anyway and lime may even be used beneficially for pH control of acid wastewater streams that are treated in biological WWTPs. Since the pH of the influent of the municipal treatment plant is circum neutral, the pH impact is negligible on the receiving environmental compartments, such as surface water, sediment and terrestrial compartment.



Revision date: 12/2010 Printing Date: 12/2010

EXPOSURE SCENARIOS

The current document includes all relevant occupational and environmental exposure scenarios (ES) for the production and use of natural hydraulic lime (NHL) as required under the REACH Regulation (Regulation (EC) No 1907/2006). For the development of the ES the Regulation and the relevant REACH Guidance have been considered. For the description of the covered uses and processes, the "R.12 – Use descriptor system" guidance (Version: 2, March 2010, ECHA-2010-G-05-EN), for the description and implementation of risk management measures (RMM) the "R.13 – Risk management measures" guidance (Version: 1.1, May 2008), for the occupational exposure estimation the "R.14 – Occupational exposure estimation" guidance (Version: 2, May 2010, ECHA-2010-G-09-EN) and for the actual environmental exposure assessment the "R.16 – Environmental Exposure Assessment" (Version: 2, May 2010, ECHA-10-G-06-EN) was used.

Methodology used for environmental exposure assessment

The environmental exposure scenarios only address the assessment at the local scale, including municipal sewage treatment plants (STPs) or industrial waste water treatment plants (WWTPs) when applicable, for industrial and professional uses as any effects that might occur is expected to take place on a local scale.

1) Professional uses (local scale)

The exposure and risk assessment is only relevant for the aquatic and terrestrial environment. The aquatic effect and risk assessment is determined by the pH effect. Nevertheless, the classical risk characterisation ratio (RCR), based on PEC (predicted environmental concentration) and PNEC (predicted no effect concentration) is calculated. The professional uses on a local scale refer to applications on agricultural or urban soil. The environmental exposure is assessed based on data and a modelling tool. The modelling FOCUS/ Exposit tool is used to assess terrestrial and aquatic exposure (typically conceived for biocidal applications).

Details and scaling approach indications are reported in the specific scenarios.

Methodology used for occupational exposure assessment

By definition an exposure scenario (ES) has to describe under which operational conditions (OC) and risk management measure (RMMs) the substance can be handled safely. This is demonstrated if the estimated exposure level is below the respective derived no-effect level (DNEL), which is expressed in the risk characterisation ratio (RCR). For workers, the repeated dose DNEL for inhalation as well as the acute DNEL for inhalation are based on the respective recommendations of the scientific committee on occupational exposure limits (SCOEL) being 1 mg/m³ and 4 mg/m³, respectively.

In cases where neither measured data nor analogous data are available, occupational exposure is assessed with the aid of a modelling tool. At the first tier screening level, the MEASE tool (http://www.ebrc.de/mease.html) is used to assess inhalation exposure according to the ECHA guidance (R.14).

Since the SCOEL recommendation refers to <u>respirable dust</u> while the exposure estimates in MEASE reflect the <u>inhalable</u> fraction, an additional safety margin is inherently included in the exposure scenarios below when MEASE has been used to derive exposure estimates.



Revision date: 12/2010 Printing Date: 12/2010

Methodology used for consumer exposure assessment

By definition an ES has to describe under which conditions the substances, preparation or articles can be handled safely. In cases where neither measured data nor analogous data are available, exposure is assessed with the aid of a modelling tool.

For consumers, the repeated dose DNEL for inhalation as well as the acute DNEL for inhalation are based on the respective recommendations of the Scientific Committee on Occupational Exposure Limits (SCOEL), being 1 mg/m³ and 4 mg/m³, respectively.

For inhalation exposure to powders the data, derived from van Hemmen (van Hemmen, 1992: Agricultural pesticide exposure data bases for risk assessment. Rev Environ Contam Toxicol. 126: 185.), has been used to calculate the inhalation exposure. The inhalation exposure for consumers is estimated at 15 μ g/hr or 0.25 μ g/min. For larger tasks the inhalation exposure is expected to be higher. A factor of 10 is suggested when the product amount exceeds 2.5 kg, resulting in the inhalation exposure of 150 μ g/hr. To convert these values in mg/m³ a default value of 1.25 m³/hr for the breathing volume under light working conditions will be assumed (van Hemmen, 1992) giving 12 μ g/m³ for small tasks and 120 μ g/m³ for larger tasks.

When the preparation or substance is applied in granular form or as tablets, reduced exposure to dust was assumed. To take this into account if data about particle size distribution and attrition of the granule are lacking, the model for powder formulations is used, assuming a reduction in dust formation by 10 % according to Becks and Falks (Manual for the authorisation of pesticides. Plant protection products. Chapter 4 Human toxicology; risk operator, worker and bystander, version 1.0., 2006).

For dermal exposure and exposure to the eye a qualitative approach has been followed, as no DNEL could be derived for this route due to the irritating properties of calcium oxide. Oral exposure was not assessed as this is not a foreseeable route of exposure regarding the uses addressed.

Since the SCOEL recommendation refers to respirable dust while the exposure estimates by the model from van Hemmen reflect the inhalable fraction, an additional safety margin is inherently included in the exposure scenarios below, i.e. the exposure estimates are very conservative.

The exposure assessment of natural hydraulic lime professional and industrial and consumer use is performed and organized. An overview of the scenarios and the coverage of substance life cycle is presented in Table 1.



Table 1: Overview on exposure scenarios and coverage of substance life cycle

		Manufacture	Identified uses		ied	Resulting life cycle stage	Identified		category (PC)	category		Environmental release category (ERC)
ES number	•		Formulation	End use	Consumer	Service life for articles)	\$	Sector of use category (SU)			Article category (AC)	
9.1	Manufacture and industrial uses of aqueous solutions of lime substances	Х	X	X		Х	1	3; 1, 2a, 2b, 4, 5, 6a, 6b, 7, 8, 9, 10, 11, 12, 13, 14, 15, 16, 17, 18, 19, 20, 23, 24	1, 2, 3, 7, 8, 9a, 9b, 11, 12, 13, 14, 15, 16, 17, 18, 19, 20, 21, 23, 24, 25, 26, 27, 28, 29, 30, 31, 32, 33, 34, 35, 36, 37, 38, 39, 40	1, 2, 3, 4, 5, 7, 8a, 8b, 9, 10, 12, 13, 14, 15, 16, 17, 18, 19	1, 2, 3, 4, 5, 6, 7, 8, 10, 11, 13	1, 2, 3, 4, 5, 6a, 6b, 6c, 6d, 7, 12a, 12b, 10a, 10b, 11a, 11b
9.2	Manufacture and industrial uses of low dusty solids/powders of lime substances	Х	X	X		Х	2	3; 1, 2a, 2b, 4, 5, 6a, 6b, 7, 8, 9, 10, 11, 12, 13, 14, 15, 16, 17, 18, 19, 20, 23, 24	1, 2, 3, 7, 8, 9a, 9b, 11, 12, 13, 14, 15, 16, 17, 18, 19, 20, 21, 23, 24, 25, 26, 27, 28, 29, 30, 31, 32, 33, 34, 35, 36, 37, 38, 39, 40	1, 2, 3, 4, 5, 6, 7, 8a, 8b, 9, 10, 13, 14, 15, 16, 17, 18, 19, 21, 22, 23, 24, 25, 26, 27a, 27b	1, 2, 3, 4, 5, 6, 7, 8, 10, 11, 13	1, 2, 3, 4, 5, 6a, 6b, 6c, 6d, 7, 12a, 12b, 10a, 10b, 11a, 11b



		Manufacture	Identified uses		Resulting life cycle stage	Identified						
ES number	Exposure scenario title	Man	Formulation	End use	Consumer	Service life for articles)	5	Sector of use category (SU)	Chemical Product category (PC)	Process category (PROC)	Article category (AC)	Environmental release category (ERC)
9.3	Manufacture and industrial uses of medium dusty solids/powders of lime substances	Х	X	X		Х	3	3; 1, 2a, 2b, 4, 5, 6a, 6b, 7, 8, 9, 10, 11, 12, 13, 14, 15, 16, 17, 18, 19, 20, 23, 24	1, 2, 3, 7, 8, 9a, 9b, 11, 12, 13, 14, 15, 16, 17, 18, 19, 20, 21, 23, 24, 25, 26, 27, 28, 29, 30, 31, 32, 33, 34, 35, 36, 37, 38, 39, 40	1, 2, 3, 4, 5, 7, 8a, 8b, 9, 10, 13, 14, 15, 16, 17, 18, 19, 22, 23, 24, 25, 26, 27a, 27b	1, 2, 3, 4, 5, 6, 7, 8, 10, 11, 13	1, 2, 3, 4, 5, 6a, 6b, 6c, 6d, 7, 12a, 12b, 10a, 10b, 11a, 11b
9.4	Manufacture and industrial uses of high dusty solids/powders of lime substances	Х	X	X		Х	4	3; 1, 2a, 2b, 4, 5, 6a, 6b, 7, 8, 9, 10, 11, 12, 13, 14, 15, 16, 17, 18, 19, 20, 23, 24	1, 2, 3, 7, 8, 9a, 9b, 11, 12, 13, 14, 15, 16, 17, 18, 19, 20, 21, 23, 24, 25, 26, 27, 28, 29, 30, 31, 32, 33, 34, 35, 36, 37, 38, 39, 40	1, 2, 3, 4, 5, 7, 8a, 8b, 9, 10, 13, 14, 15, 16, 17, 18, 19, 22, 23, 24, 25, 26, 27a, 27b	1, 2, 3, 4, 5, 6, 7, 8, 10, 11, 13	1, 2, 3, 4, 5, 6a, 6b, 6c, 6d, 7, 12a, 12b, 10a, 11a



		#	Identified uses		ied	Resulting life cycle stage	Identified					
ES number	Exposure scenario title	Man	Formulation	End use	Consumer	Service life for articles)	Sector of use category (SU)		Chemical Product category (PC)	category	Article category (AC)	Environmental release category (ERC)
9.5	Manufacture and industrial uses of massive objects containing lime substances	X	X	X		Х	5	3; 1, 2a, 2b, 4, 5, 6a, 6b, 7, 8, 9, 10, 11, 12, 13, 14, 15, 16, 17, 18, 19, 20, 23, 24	1, 2, 3, 7, 8, 9a, 9b, 11, 12, 13, 14, 15, 16, 17, 18, 19, 20, 21, 23, 24, 25, 26, 27, 28, 29, 30, 31, 32, 33, 34, 35, 36, 37, 38, 39, 40	6, 14, 21, 22, 23, 24, 25	1, 2, 3, 4, 5, 6, 7, 8, 10, 11, 13	1, 2, 3, 4, 5, 6a, 6b, 6c, 6d, 7, 12a, 12b, 10a, 10b, 11a, 11b
9.6	Professional uses of aqueous solutions of lime substances		X	X		Х	6	22; 1, 5, 6a, 6b, 7, 10, 11, 12, 13, 16, 17, 18, 19, 20, 23, 24	1, 2, 3, 7, 8, 9a, 9b, 11, 12, 13, 14, 15, 16, 17, 18, 19, 20, 21, 23, 24, 25, 26, 27, 28, 29, 30, 31, 32, 33, 34, 35, 36, 37, 38, 39, 40	2, 3, 4, 5, 8a, 8b, 9, 10, 12, 13, 15, 16, 17, 18, 19	1, 2, 3, 4, 5, 6, 7, 8, 10, 11, 13	2, 8a, 8b, 8c, 8d, 8e, 8f



		Manufacture	Identified		Resulting life cycle stage	Identified	Sector of was				Environmental	
ES number	Exposure scenario title	Man	Formulation	End use	Consumer	Service life for articles)	5	Sector of use category (SU)	Chemical Product category (PC)	Process category (PROC)	Article category (AC)	Environmental release category (ERC)
9.7	Professional uses of low dusty solids/powders of lime substances		Х	X		Х	7	22; 1, 5, 6a, 6b, 7, 10, 11, 12, 13, 16, 17, 18, 19, 20, 23, 24	1, 2, 3, 7, 8, 9a, 9b, 11, 12, 13, 14, 15, 16, 17, 18, 19, 20, 21, 23, 24, 25, 26, 27, 28, 29, 30, 31, 32, 33, 34, 35, 36, 37, 38, 39, 40	2, 3, 4, 5, 8a, 8b, 9, 10, 13, 15, 16, 17, 18, 19, 21, 25, 26	1, 2, 3, 4, 5, 6, 7, 8, 10, 11, 13	2, 8a, 8b, 8c, 8d, 8e, 8f
9.8	Professional uses of medium dusty solids/powders of lime substances		Х	X		Х	8	22; 1, 5, 6a, 6b, 7, 10, 11, 12, 13, 16, 17, 18, 19, 20, 23, 24	1, 2, 3, 7, 8, 9a, 9b, 11, 12, 13, 14, 15, 16, 17, 18, 19, 20, 21, 23, 24, 25, 26, 27, 28, 29, 30, 31, 32, 33, 34, 35, 36, 37, 38, 39, 40	2, 3, 4, 5, 8a, 8b, 9, 10, 13, 15, 16, 17, 18, 19, 25, 26	1, 2, 3, 4, 5, 6, 7, 8, 10, 11, 13	2, 8a, 8b, 8c, 8d, 8e, 8f, 9a, 9b



F0	_	# #	Identified uses		ied	Resulting life cycle stage	Linked to Identified Use			Process	Article	Environmental release category (ERC)
number	ES Exposure number scenario title		Formulation	End use	Consumer	Service life for articles)	Linked to Use		category (PC)	category	(AC)	
9.9	Professional uses of high dusty solids/powders of lime substances		X	X		Х	9	22; 1, 5, 6a, 6b, 7, 10, 11, 12, 13, 16, 17, 18, 19, 20, 23, 24	1, 2, 3, 7, 8, 9a, 9b, 11, 12, 13, 14, 15, 16, 17, 18, 19, 20, 21, 23, 24, 25, 26, 27, 28, 29, 30, 31, 32, 33, 34, 35, 36, 37, 38, 39, 40	2, 3, 4, 5, 8a, 8b, 9, 10, 13, 15, 16, 17, 18, 19, 25, 26	1, 2, 3, 4, 5, 6, 7, 8, 10, 11, 13	2, 8a, 8b, 8c, 8d, 8e, 8f
9.10	Professional use of lime substances in soil treatment		X	X			10	22	9b	5, 8b, 11, 26		2, 8a, 8b, 8c, 8d, 8e, 8f
9.11	Professional uses of articles/contain ers containing lime substances			X		X	11	22; 1, 5, 6a, 6b, 7, 10, 11, 12, 13, 16, 17, 18, 19, 20, 23, 24		0, 21, 24, 25	1, 2, 3, 4, 5, 6, 7, 8, 10, 11, 13	10a, 11a, 11b, 12a, 12b



Version: 1.0/EN

_		ufact	Identified uses		ed	Resulting life cycle stage	Identified				
	Exposure scenario title	Manu	Formulation	End use	Consumer	Service life for articles)	to	Chemical Product	category	Article category (AC)	Environmental release category (ERC)
9.12	Consumer use of building and construction material (DIY)				X		Х				8



Revision date: 12/2010 Printing Date: 12/2010

ES number 9.9: Professional uses of high dusty solids/powders of lime substances

Exposure Scenario	Format (1) addressing uses carried ou	it by workers							
1. Title	Tromat (1) addressing uses carried of	it by Horitoro							
Free short title	Professional uses of high dusty s	olids/powders of lime substances							
Systematic title based on use descriptor	SU23, PC1, PC2, PC3, PC7, PC8, PC9a, PC9b, PC11, PC19, PC20, PC21, PC23, PC24, PC25, PC26, PC34, PC35, PC36, AC1, AC2, AC3, AC4, AC5, AC6	SU22, SU1, SU5, SU6a, SU6b, SU7, SU10, SU11, SU12, SU13, SU16, SU17, SU18, SU19, SU20, SU23, SU24 PC1, PC2, PC3, PC7, PC8, PC9a, PC9b, PC11, PC12, PC13, PC14, PC15, PC16, PC17, PC18, PC19, PC20, PC21, PC23, PC24, PC25, PC26, PC27, PC28, PC29, PC30, PC31, PC32, PC34, PC35, PC36, PC37, PC39, PC40 AC1, AC2, AC3, AC4, AC5, AC6, AC7, AC8, AC10, AC11, AC13 (appropriate PROCs and ERCs are given in Section 2 below)							
Processes, tasks and/or activities covered	(appropriate PROCs and ERCs are given in Section 2 below) Processes, tasks and/or activities covered are described in Section 2 below.								
Assessment Method		ed on the exposure estimation tool MEASE. The is based on FOCUS-Exposit.							
2. Operational con	ditions and risk management measures	5							
PROC/ERC	REACH definition	Involved tasks							
PROC 2	Use in closed, continuous process with occasional controlled exposure								
PROC 3	Use in closed batch process (synthesis or formulation)								
PROC 4	Use in batch and other process (synthesis) where opportunity for exposure arises								
PROC 5	Mixing or blending in batch processes for formulation of preparations and articles (multistage and/or significant contact)								
PROC 8a	Transfer of substance or preparation (charging/discharging) from/to vessels/large containers at non-dedicated facilities								
PROC 8b	Transfer of substance or preparation (charging/ discharging) from/to vessels/large containers at dedicated facilities								
PROC 9	Transfer of substance or preparation into small containers (dedicated filling line, including weighing)								
PROC 10	Roller application or brushing	Further information is provided in the ECHA Guidance on information requirements and							
PROC 11	Non industrial spraying	chemical safety assessment, Chapter R.12: Use							
PROC 13	Treatment of articles by dipping and pouring	descriptor system (ECHA-2010-G-05-EN).							
PROC 15	Use as laboratory reagent								
PROC 16	Using material as fuel sources, limited exposure to unburned product to be expected								
PROC 17	Lubrication at high energy conditions and in partly open process								
PROC 18	Greasing at high energy conditions								
PROC 19	Hand-mixing with intimate contact and only PPE available								
PROC 25	Other hot work operations with metals								
PROC 26	Handling of solid inorganic substances at ambient temperature								
ERC2, ERC8a, ERC8b, ERC8c, ERC8d, ERC8e, ERC8f	Wide dispersive indoor and outdoor use of reactive substances or processing aids in open systems								



Revision date: 12/2010 Printing Date: 12/2010

2.1 Control of workers exposure

Product characteristic

According to the MEASE approach, the substance-intrinsic emission potential is one of the main exposure determinants. This is reflected by an assignment of a so-called fugacity class in the MEASE tool. For operations conducted with solid substances at ambient temperature the fugacity is based on the dustiness of that substance. Whereas in hot metal operations, fugacity is temperature based, taking into account the process temperature and the melting point of the substance. As a third group, high abrasive tasks are based on the level of abrasion instead of the substance intrinsic emission potential.

PROC	Use in preparation	Content in preparation	Physical form	Emission potential
All applicable PROCs	not res	stricted	solid/powder	high

Amounts used

The actual tonnage handled per shift is not considered to influence the exposure as such for this scenario. Instead, the combination of the scale of operation (industrial vs. professional) and level of containment/automation (as reflected in the PROC) is the main determinant of the process intrinsic emission potential.

Frequency and duration	Frequency and duration of use/exposure							
PROC	Duration of exposure							
PROC 4, 5, 8a, 8b, 9, 10, 16, 17, 18, 19, 26	≤ 240 minutes							
PROC 11	≤ 60 minutes							
All other applicable PROCs	480 minutes (not restricted)							

Human factors not influenced by risk management

The shift breathing volume during all process steps reflected in the PROCs is assumed to be 10 m³/shift (8 hours).

Other given operational conditions affecting workers exposure

Operational conditions like process temperature and process pressure are not considered relevant for occupational exposure assessment of the conducted processes. In process steps with considerably high temperatures (i.e. PROC 22, 23, 25), the exposure assessment in MEASE is however based on the ratio of process temperature and melting point. As the associated temperatures are expected to vary within the industry the highest ratio was taken as a worst case assumption for the exposure estimation. Thus all process temperatures are automatically covered in this exposure scenario for PROC 22, 23 and PROC 25.

Technical conditions and measures at process level (source) to prevent release

Risk management measures at the process level (e.g. containment or segregation of the emission source) are generally not required in the processes.

Technical conditions and measures to control dispersion from source towards the worker PROC Level of separation Localised controls (LC) Efficiency of L (according to ME)

PROC	Level of separation	Localised controls (LC)	Efficiency of LC (according to MEASE)	Further information
PROC 4, 5, 8a, 8b, 9, 11, 16, 26	Any potentially required separation of workers from the emission	generic local exhaust ventilation	72 %	-
PROC 17, 18	source is indicated above under "Frequency and	integrated local exhaust ventilation	87 %	-
PROC 19	duration of exposure". A reduction of exposure duration can be	not applicable	na	only in well ventilated rooms or outdoors (efficiency 50 %)-
All other applicable PROCs	achieved, for example, by the installation of ventilated (positive pressure) control rooms or by removing the worker from workplaces involved with relevant exposure.	not required	na	-



Revision date: 12/2010 Printing Date: 12/2010

Organisational measures to prevent /limit releases, dispersion and exposure

Avoid inhalation or ingestion. General occupational hygiene measures are required to ensure a safe handling of the substance. These measures involve good personal and housekeeping practices (i.e. regular cleaning with suitable cleaning devices), no eating and smoking at the workplace, the wearing of standard working clothes and shoes unless otherwise stated below. Shower and change clothes at end of work shift. Do not wear contaminated clothing at home. Do not blow dust off with compressed air.

Conditions and measur	es related to personal pr	rotection, hygiene and h	ealth evaluation	
PROC	Specification of respiratory protective equipment (RPE)	RPE efficiency (assigned protection factor, APF)	Specification of gloves	Further personal protective equipment (PPE)
PROC 9, 26	FFP1 mask	APF=4		Eye protection equipment (e.g. goggles
PROC 11, 17, 18, 19	FFP3 mask	APF=20		or visors) must be worn, unless
PROC 25	FFP2 mask	APF=10	Since natural hydraulic lime is classified as	potential contact with the eye can be excluded by the nature
All other applicable PROCs	FFP2 mask	APF=10	irritating to skin, the use of protective gloves is mandatory for all process steps.	and type of application (i.e. closed process). Additionally, face protection, protective clothing and safety shoes are required to be worn as appropriate.

Any RPE as defined above shall only be worn if the following principles are implemented in parallel: The duration of work (compare with "duration of exposure" above) should reflect the additional physiological stress for the worker due to the breathing resistance and mass of the RPE itself, due to the increased thermal stress by enclosing the head. In addition, it shall be considered that the worker's capability of using tools and of communicating are reduced during the wearing of RPE. For reasons as given above, the worker should therefore be (i) healthy (especially in view of medical problems that may affect the use of RPE), (ii) have suitable facial characteristics reducing leakages between face and mask (in view of scars and facial hair). The recommended devices above which rely on a tight face seal will not provide the required protection unless they fit the contours of the face properly and securely.

The employer and self-employed persons have legal responsibilities for the maintenance and issue of respiratory protective devices and the management of their correct use in the workplace. Therefore, they should define and document a suitable policy for a respiratory protective device programme including training of the workers.

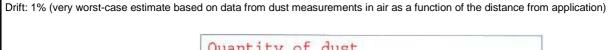
An overview of the APFs of different RPE (according to BS EN 529:2005) can be found in the glossary of MEASE.

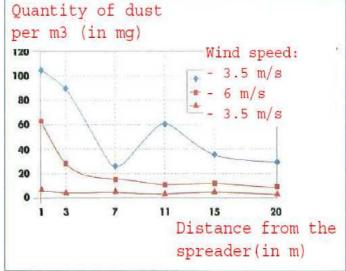
2.2 Control of environmental exposure – only relevant for agricultural soil protection

Product characteristics



Revision date: 12/2010 Printing Date: 12/2010





(Figure taken from: Laudet, A. et al., 1999)

Amounts used

Natural hydraulic lime 2,420 kg/ha

Frequency and duration of use

1 day/year (one application per year). Multiple applications during the year are allowed, provided the total yearly amount of 2,420 kg/ha is not exceeded (NHL).

Environment factors n it influenced by risk management

Volume of surface water 300 L/m2 Field surface area: 1 ha

Other given operational conditions affecting environmental exposure

Outdoor use of products Soil mixing depth: 20 cm

Technical conditions and measures at process level (source) to prevent release

There are no direct releases to adjacent surface waters.

Technical conditions and measures to reduce or limit discharges, air emissions and releases to soil

Drift should be minimise I.

Organizational measures to prevent/limit release from site

In line with the requirem ints for good agricultural practice, agricultural soil should be analysed prior to application of lime and the application rate should be adjusted according to the results of the analysis.

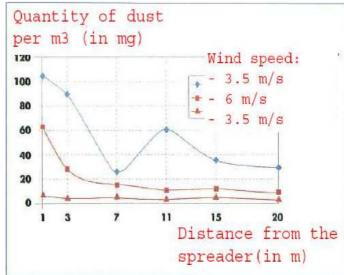
2.2 Control of environmental exposure – only relevant for urban soil treatment

Product characteristics



Revision date: 12/2010 Printing Date: 12/2010

Drift: 1% (very worst-case estimate based on data from dust measurements in air as a function of the distance from application)



(Figure taken from: Laudet, A. et al., 1999)

Amounts used

Natural hydraulic lime 256,865 kg/ha

Frequency and duration of use

1 day/year and only once in a lifetime. Multiple applications during the year are allowed, provided the total yearly amount of 256,865 kg/ha is not exceeded (NHL).

Environment factors not influenced by risk management

Field surface area: 1 ha

Other given operational conditions affecting environmental exposure

Outdoor use of products Soil mixing depth: 20 cm

Technical conditions and measures at process level (source) to prevent release

Lime is only applied onto the soil in the technosphere zone before road construction. There are no direct releases to adjacent surface waters.

Technical onsite conditions and measures to reduce or limit discharges, air emissions and releases to soil

Drift should be minimised.

3. Exposure estimation and reference to its source

Occupational exposure

The exposure estimation tool MEASE was used for the assessment of inhalation exposure. The risk characterisation ratio (RCR) is the quotient of the refined exposure estimate and the respective DNEL (derived no-effect level) and has to be below 1 to demonstrate a safe use. For inhalation exposure, the RCR is based on the DNEL for natural hydraulic lime (NHL) of 1 mg/m³ (as respirable dust) and the respective inhalation exposure estimate derived using MEASE (as inhalable dust). Thus, the RCR includes an additional safety margin since the respirable fraction being a sub-fraction of the inhalable fraction according to EN 481.



Revision date: 12/2010 Printing Date: 12/2010

PROC	Method used for inhalation exposure assessment	Inhalation exposure estimate (RCR)	Method used for dermal exposure assessment	Dermal exposure estimate (RCR)								
PROC 2, 3, 4, 5, 8a, 8b, 9, 10, 11, 13, 15, 16, 17, 18, 19, 25, 26	MEASE Since natural hydraulic lime is classified irritating to skin, dermal exposure has to minimised as far as technically feasible. A for dermal effects has not been derived. I dermal exposure is not assessed in this exposure.											
Environmental exposur	e for agricultural soil pro	for agricultural soil protection										
on the calculation of pred surface water and sedime more appropriate for agri modelling. FOCUS is a m German EXPOSIT 1.0 m	licted environmental conce ent (Kloskowksi et al., 199 cultural-like application as nodel typically developed foodel, where parameters su	oil and surface water was based on the FOCUS soil group (FOCUS, 1996) and on the "draft guidance betted environmental concentration values (PEC) of plant protection products for soil, ground water, at (Kloskowksi et al., 1999). The FOCUS/EXPOSIT modelling tool is preferred to the EUSES as it is ultural-like application as in this case where parameter as the drift needs to be included in the adel typically developed for biocidal applications and was further elaborated on the basis of the del, where parameters such as drifts can be improved according to collected data: once applied on the can indeed migrate then towards surface waters, via drift.										
Environmental emissions	See amounts used											
Exposure concentration in waste water treatment plant (WWTP)	Not relevant for agricultur	ral soil protection										
Exposure concentration in	Substance	PEC (ug/L)	PNEC (ug/L)	RCR								
aquatic pelagic compartment	NHL	8	574	0.015								
Exposure concentration in sediments	waters the hydroxide ions reacting with Ca2+. The	As described above, no exposure of surface water nor sediment to lime is expected. Further, in natural waters the hydroxide ions react with HCO3- to form water and CO32 CO32- forms CaCO3 by reacting with Ca2+. The calcium carbonate precipitates and deposits on the sediment. Calcium carbonate is of low solubility and a constituent of natural soils.										
Exposure	Substance	PEC (mg/L)	PNEC (mg/L)	RCR								
concentrations in soil and groundwater	NHL	712	1262	0.56								
Exposure concentration in atmospheric compartment	This point is not relevant.	This point is not relevant. Natural hydraulic lime is not volatile. The vapour pressures is below 10 ⁻⁵ Pa.										

Exposure
concentration relevant
for the food chain
(secondary poisoning)

This point is not relevant because calcium can be considered to be omnipresent and essential in the environment. The uses covered do not significantly influence the distribution of the constituents (Ca²+ and OH¹) in the environment.

Environmental exposure for urban soil treatment



Revision date: 12/2010 Printing Date: 12/2010

The urban soil treatment scenario is based on a road border scenario. At the special road border technical meeting (Ispra, September 5, 2003), EU Member States and industry agreed on a definition for a "road technosphere". The road technosphere can be defined as "the engineered environment that carries the geotechnical functions of the road in connection with its structure, operation and maintenance including the installations to ensure road safety and manage run off. This technosphere, which includes the hard and soft shoulder at the edge of the carriageway, is vertically dictated by the groundwater watertable. The road authority has responsibility for this road technosphere including road safety, road support, prevention of pollution and water management". The road technosphere was therefore excluded as assessment endpoint for risk assessment for the purpose of the existing/new substances regulations. The target zone is the zone beyond the technosphere, to which the environmental risk assessment applies.

The PEC calculation for soil was based on the FOCUS soil group (FOCUS, 1996) and on the "draft guidance on the calculation of predicted environmental concentration values (PEC) of plant protection products for soil, ground water, surface water and sediment (Kloskowksi et al., 1999). The FOCUS/EXPOSIT modelling tool is preferred to the EUSES as it is more appropriate for agricultural-like application as in this case where parameter as the drift needs to be included in the modelling. FOCUS is a model typically developed for biocidal applications and was further elaborated on the basis of the German EXPOSIT 1.0 model, where parameters such as drifts can be improved according to collected data.

parameters such as ante san be improved according to consciou data.				
Environmental emissions	See amounts used			
Exposure concentration in waste water treatment plant (WWTP)	Not relevant for road border scenario			
Exposure concentration in aquatic pelagic compartment	Not relevant for road border scenario			
Exposure concentration in sediments	Not relevant for road border scenario			
Exposure concentrations in soil	Substance	PEC (mg/L)	PNEC (mg/L)	RCR
and groundwater	NHL	819.32	1262	0.65
Exposure concentration in atmospheric compartment	This point is not relevant. Natural hydraulic lime is not volatile. The vapour pressures is below 10 ⁻⁵ Pa.			
Exposure concentration relevant for the food chain (secondary poisoning)	This point is not relevant because calcium can be considered to be omnipresent and essential in the environment. The uses covered do not significantly influence the distribution of the constituents (Ca²+ and OH·) in the environment.			

Environmental exposure for other uses

For all other uses, no quantitative environmental exposure assessment is carried because

- The operational conditions and risk management measures are less stringent than those outlined for agricultural soil
 protection or urban soil treatment
- Lime is an ingredient and chemically bound into a matrix. Releases are negligible and insufficient to cause a pH-shift in soil, wastewater or surface water
- Lime is specifically used to release CO2-free breathable air, upon reaction with CO2. Such applications only relates to the air compartment, where the lime properties are exploited
- · Neutralisation/pH-shift is the intended use and there are no additional impacts beyond those desired.

4. Guidance to DU to evaluate whether he works inside the boundaries set by the ES



Revision date: 12/2010 Printing Date: 12/2010

The DU works inside the boundaries set by the ES if either the proposed risk management measures as described above are met or the downstream user can demonstrate on his own that his operational conditions and implemented risk management measures are adequate. This has to be done by showing that they limit the inhalation and dermal exposure to a level below the respective DNEL (given that the processes and activities in question are covered by the PROCs listed above) as given below. If measured data are not available, the DU may make use of an appropriate scaling tool such as MEASE (www.ebrc.de/mease.html) to estimate the associated exposure. The dustiness of the substance used can be determined according to the MEASE glossary. For example, substances with a dustiness less than 2.5 % according to the Rotating Drum Method (RDM) are defined as "low dusty", substances with a dustiness less than 10 % (RDM) are defined as "medium dusty" and substances with a dustiness ≥10 % are defined as "high dusty".

DNEL_{inhalation}: 1 mg/m³ (as respirable dust)

Important note: The DU has to be aware of the fact that apart from the long-term DNEL given above, a DNEL for acute effects exists at a level of 4 mg/m³. By demonstrating a safe use when comparing exposure estimates with the long-term DNEL, the acute DNEL is therefore also covered (according to R.14 guidance, acute exposure levels can be derived by multiplying longterm exposure estimates by a factor of 2). When using MEASE for the derivation of exposure estimates, it is noted that the exposure duration should only be reduced to half-shift as a risk management measure (leading to an exposure reduction of 40 %).



Printing Date: 12/2010 Revision date: 12/2010

ES number 9.12: Consumer use of building and construction material (DIY-do it

yourself)							
Exposure Scenario	Format	t (2) addı	essing	uses carried out by	consum	ers	
1. Title							
Free short title			Consumer use of building and construction material				
Systematic title based on use descriptor			SU21, PC9a, PC9b, EF	RC8c, ERC	8d, ERC8e, ERC	8f	
Processes tasks sativities severed			Handling (mixing and fi	lling) of po	wder formulations	Application	
Processes, tasks activities covered			of liquid, pasty lime pre	parations.			
Assessment Method*			Human health: A qualitative assessment has been performed for oral and dermal exposure as well as exposure to the eye. Inhalation exposure to dust has been assessed by the Dutch model (van Hemmen, 1992). Environment: A qualitative justification assessment is provided.				
2. Operational cor	ndition	s and ri	sk ma	nagement measure	es		
RMM		No produ	ct integra	ated risk management m	easures ar	e in place.	
PC/ERC		-	on of a	ctivity referring to articl			ironmental release
PC 9a, 9b		Application	n of lime	d loading of powder containing lime substances. n of lime plaster, putty or slurry to the walls or ceiling. cation exposure.			
ERC 8c, 8d, 8e, 8f Wide dispersive Wide Wide dispersive Wide Wide Wide Wide Wide Wide Wide Wid			ersive o ersive o	ndoor use resulting in incount utdoor use of processing utdoor use of reactive su utdoor use resulting in in	j aids in op ibstances i	en systems n open systems	
2.1 Control of con	sumer	s expos	sure				
Product characteristic		•					
Description of the preparation	Concentration of the substance in the preparation			Physical state of the preparation	Dustine	ss (if relevant)	Packaging design
Lime substance	100 %			Solid, powder	High, me	edium and low,	Bulk in bags of up to 35
Plaster, Mortar	20-40%			Solid, powder	dependir lime sub (indicativ	ng on the kind of stance ve value from the sheet see	kg.
Plaster, Mortar	20-409	%		Pasty	-		-
Putty, filler	30-55%			Pasty, highly viscous, thick liquid	-		In tubes or buckets
Pre-mixed lime wash paint	~30%			Solid, powder	,	ve value from t sheet see	Bulk in bags of up to 35 kg.
Lime wash paint/milk ~ 30 % of lime preparation			Milk of lime preparation	-		-	
Amounts used	•				•		
Description of the Amount us preparation		t used p	d per event				
Filler, putty 250 g – 1 kg pc		to deter	wder (2:1 powder water) mine, because the amount is heavily dependent on the depth and size of the d.				
Plaster/lime wash paint ~ 25 kg depe		depend	ding on the size of the room, wall to be treated.				
			ling on the size of the room, wall to be equalized.				
Frequency and duration	on of use						
			on of exposure per event frequency of events		vents		
Mixing and loading of lime containing Chappender		1.33 m	in (DIY1-fact sheet, RIVMer 2.4.2 Mixing and loading	sheet, RIVM,			

powders)



Revision date: 12/2010 Printing Date: 12/2010

Application of lime plaster, putty or slurry to the walls or ceiling	Several minutes - hours	2/year (DIY ¹ fact sheet)		
Human factors not influenced by risk management				

Description of the task	Population exposed	Breathing rate	Exposed body part	Corresponding skin area [cm²]
Handling of powder	Adult	1.25 m³/hr	Half of both hands	430 (DIY1 fact sheet)
Application of liquid, pasty lime preparations.	Adult	NR	Hands and forearms	1900 (DIY ¹ fact sheet)

Other given operational conditions affecting consumers exposure

Description of the task	Indoor/outdoor	Room volume	Air exchange rate
Handling of powder	indoor	1 m³ (personal space, small area around the user)	0.6 hr ⁻¹ (unspecified room)
Application of liquid, pasty lime preparations.	indoor	NR	NR

Conditions and measures related to information and behavioural advice to consumers

In order to avoid health damage DIYers should comply with the same strict protective measures which apply to professional workplaces:

- Change wet clothing, shoes and gloves immediately.
- Protect uncovered areas of skin (arms, legs, face); there are various effective skin protection products which should be used in accordance with a skin protection plan (skin protection, cleansing and care). Cleanse the skin thoroughly after the work and apply a care product.

Conditions and measures related to personal protection and hygiene

In order to avoid health damage DIYers should comply with the same strict protective measures which apply to professional workplaces:

- When preparing or mixing building materials, during demolition or caulking and, above all, during overhead work, wear protective goggles as well as face masks during dusty work.
- Choose work gloves carefully. Leather gloves become wet and can facilitate burns. When working in a wet environment, cotton gloves with plastic covering (nitrile) are better. Wear gauntlet gloves during overhead work because they can considerably reduce the amount of humidity which permeates the working clothes.

2.2 Control of environmental exposure

Product characteristics

Not relevant for exposure assessment

Amounts used*

Not relevant for exposure assessment

Frequency and duration of use

Not relevant for exposure assessment

Environment factors not influenced by risk management

Default river flow and dilution

Other given operational conditions affecting environmental exposure

Indoor

Direct discharge to the wastewater is avoided.

Conditions and measures related to municipal sewage treatment plant

Default size of municipal sewage system/treatment plant and sludge treatment technique

Conditions and measures related to external treatment of waste for disposal

Not relevant for exposure assessment

Conditions and measures related to external recovery of waste

Not relevant for exposure assessment

3. Exposure estimation and reference to its source

The risk characterisation ratio (RCR) is the quotient of the refined exposure estimate and the respective DNEL (derived noeffect level) and is given in parentheses below. For inhalation exposure, the RCR is based on the acute DNEL for lime substances of 4 mg/m³ (as respirable dust) and the respective inhalation exposure estimate (as inhalable dust). Thus, the RCR includes an additional safety margin since the respirable fraction is a sub-fraction of the inhalable fraction according to EN 481. Since limes are classified as irritating to skin and eyes a qualitative assessment has been performed for dermal exposure and exposure to the eye.



Revision date: 12/2010 Printing Date: 12/2010

Human exposure		
Handling of powder		
Route of exposure	Exposure estimate	Method used, comments
Oral	-	Qualitative assessment
		Oral exposure does not occur as part of the intended product use.
Dermal	small task: 0.1 μg/cm² (-) large task: 1 μg/cm² (-)	Qualitative assessment If risk reduction measures are taken into account no human exposure is expected. However, dermal contact to dust from loading of lime substances or direct contact to the lime cannot be excluded if no protective gloves are worn during application. This may occasionally result in mild irritation easily avoided by prompt rinsing with water. Quantitative assessment The constant rate model of ConsExpo has been used. The contact rate to dust formed while pouring powder has been taken from the DIY¹-fact sheet (RIVM report 320104007).
Eye	Dust	Qualitative assessment If risk reduction measures are taken into account no human exposure is expected. Dust from loading of the lime substances cannot be excluded if no protective goggles are used. Prompt rinsing with water and seeking medical advice after accidental exposure is advisable.
Inhalation	Small task: 12 μg/m³ (0.003) Large task: 120 μg/m³ (0.03)	Quantitative assessment Dust formation while pouring the powder is addressed by using the dutch model (van Hemmen, 1992, as described in section 9.0.3.1 above).
Application of liquid	l, pasty lime preparations.	
Route of exposure	Exposure estimate	Method used, comments
Oral	-	Qualitative assessment Oral exposure does not occur as part of the intended product use.
Dermal	Splashes	Qualitative assessment If risk reduction measures are taken into account no human exposure is expected. However, splashes on the skin cannot be excluded if no protective gloves are worn during the application. Splashes may occasionally result in mild irritation easily avoided by immediate rinsing of the hands with water.
Eye	Splashes	Qualitative assessment If appropriate goggles are worn no exposure to the eyes needs to be expected. However, splashes into the eyes cannot be excluded if no protective goggles are worn during the application of liquid or pasty lime preparations, especially during overhead work. Prompt rinsing with water and seeking medical advice after accidental exposure is advisable.
Inhalation	-	Qualitative assessment Not expected, as the vapour pressure of limes in water is low and generation of mists or aerosols does not take place.

Post-application exposure

No relevant exposure will be assumed as the aqueous lime preparation will quickly convert to calcium carbonate with carbon dioxide from the atmosphere.

Environmental exposure

Referring to the OC/RMMs related to the environment to avoid discharging lime solutions directly into municipal wastewater, the pH of the influent of a municipal wastewater treatment plant is circum-neutral and therefore, there is no exposure to the biological activity. The influent of a municipal wastewater treatment plant is often neutralized anyway and lime may even be used beneficially for pH control of acid wastewater streams that are treated in biological WWTPs. Since the pH of the influent of the municipal treatment plant is circum neutral, the pH impact is negligible on the receiving environmental compartments, such as surface water, sediment and terrestrial compartment.